

2024 HARDSCAPES PACKAGING and SPECIFICATIONS GUIDE

# concrete products



RCP is a third-generation, family-owned manufacturer of mortarless concrete materials dating back to 1914. We have consistently produced an extensive line of innovative hardscapes and building products that pass rigid quality control requirements – meeting or exceeding ASTM standards for strength, durability and freeze/thaw.

CREATING THE NEW STANDARD



# In 2024, with the addition of our newest plant in Jordan, MN, we look to take the next step and set a New Standard for the hardscape manufacturing industry.



# **Mind-blowing Color**

Hardscape colors are born from state-of-the-art Chroma Coloring system.

These pavers are the result of high-quality materials and precision manufacturing.

### **Consistent Product**

Precise, computerized controls throughout the manufacturing process and robust inspection ensure you get the same color, same surface and same edge detail – every time.

# **Unmatched Quality**

North America's most advanced paver production facility with manufacturing systems and quality controls like no other.

### **Innovation**

As technologies and hardscape trends change, we're continually bringing new and innovative products, colors, shapes and sizes to the market.

# **Product Availability**

Our technology and facilities investments dramatically increase production capacity and on-hand inventory.

### **PAVERS/SLABS/TILES**

6 x 12 Accent Pavers
American Brick Paver
Antique Travertine Tiles8
Barn Plank Tiles
Barrington & Minnetonka Pavers12
Broadmour Pavers11
Bullnose Paver
Contours Paver/Slabs
Colonial Pavers
Daltile Porcelain Pavers20
$\begin{tabular}{lllllllllllllllllllllllllllllllllll$
Holland Pavers
Lamont Pavers
Mezzano and Serano Pavers12
Silhouette Paver/Slabs (NEW)10
Slate Tiles
Tahoe and Reno Pavers $\dots \dots 14$
Titan XL Paver <b>(NEW)</b>
PERMEABLE PAVERS
FLUIVILAULL FAVENS
Cobble Stone Paver

Cobble Stone Paver														 	1	3
Holland-Eco Pavers															1	6
Pacific-Eco Paver															. 1	17

### **RETAINING WALLS**

Barn Plank Garden Wall20
Classic 6 and 8, Classic 8 DOT Walls and Caps22
Classic Colonial 6 Wall23
Classic Colonial 8 Wall
Contemporary Wall26
Cottage Stone Wall28
Lakeland and Riverland Walls25
Olympic Wall23
Premier Series Walls (NEW)
Recon Wall
Rosetta Walls29
StoneHedge27
Vintage 6 Walls25

### STEPS/CAPS/EDGING

Barn Plank Step31
Bullnose Paver33
Chiseled Caps and Tops31
Chisled Steps31
Edgers33
Grand Step31
Stepping Stones31
Retaining Wall Can Blocks

### **OUTDOOR LIVING KITS**

Contemporary Kits	. 42
Fireplace Kits	.36
Fire Ring / Pits & Accessories	. 38
Grand Island Bar Series	. 40
Kitchen Cabinet Kits	. 44
Necessories	. 36
Seatwall / Pillar Kits	. 39
Summerset Sizzler Pro Grills	. 45
Table Waterfall and Woodhox/Stand Kits	39

### **ACCESSORIES / MISC.**

Adhesive (Super-Stik)	32
Alliance Gator Sand/Sealers, ect	34
Geo-Grid	32
Sleeve-It	32
Snap Edge	32

# **REFERENCE**

Accenting and Border Paver Patterns 18-19
Calculators (Adhesive, Paver and Wall Materials) 48
Chroma Color / Chroma Shield
General Terms, Conditions and Policies
Open Graded Base Construction
Warranty51

### **FREIGHT DETAILS**

The following items can stack on top of other pallets but CANNOT be stacked upon due to pallet size and/or position of product on pallet:

- Antique Travertine Tiles
- Barn Plank Tiles and Garden Wall
- Slate Landscape Tiles
- Fire Ring Cap
- Cottage Stone Retaining Wall
- Stepping Stones

### **LOADING NOTES:**

- Grand Fire Ring Kits can stack three high
- For LTL purposes, each "spot" cannot weigh over 3,000 lbs. stacked
- All pallet weights include 50 lbs. for pallet

FREIGHT RATES: Whether shipping LTL or full loads, dispatchers will find the most competitive freight rate available. Do you need a few pallets to complete a job but can't wait for a full truckload order? Dispatchers will work to get what you need shipped quickly via LTL carrier. LTL shipments less than 15,000 lbs. and 10 pallets are shipped at current rates throughout the Midwest at 1-3 day delivery.

**NOTE:** The information presented here has been prepared for the benefit of customers interested in Rochester Concrete Products, it was reviewed carefully prior to publication. Rochester Concrete Products assumes no liability for its accuracy or completeness. Final determination of the suitability of any information or material for the use contemplated, or for its manner of use, is the sole responsibility of the user. Not all products available in all areas. Product availability and specifications subject to change without notice.

Refer to actual product samples when making color selection.

Product dimensions given are nominal in inches, weights in pounds.

© Copyright 2024, Rochester Concrete Products. All Rights Reserved. All trademarks and registered trademarks are the property of their respective owners. Rockwood Retaining Walls, Inc. US and international patents issued and pending.

### **SALES**

DAKOTAS, SW / NORTHERN MN

Glen Nevala Phone: 612-702-4115 glen.nevala@rochestercp.com

**IOWA** 

Jimmy Six Phone: (641) 485-4802 jimmy.six@rochestercp.com

ILLINOIS / INDIANA

Kurt Glave (METRO & INDIANA) Phone: 847-401-3741

kurt.glave@rochestercp.com

Crystal Novy (N. METRO & S. ILL) Phone: 630-400-4988

crystal@rochestercp.com

MINNESOTA

Keith Ehmke (W. METRO) Phone: (262) 339-6981

keith.ehmke@rochestercp.com

Scott Gengler (SE. MN & .E METRO) Phone: 507-269-6982

scott.gengler@rochestercp.com

**NEBRASKA / KANSAS CITY** 

Mike Moore Phone: 402-714-4907 mike.moore@rochestercp.com

Chad Miller (MADISON) Phone: 262-303-1099

chad.miller@rochestercp.com

Daniel Kozak (MILWAUKEE) Phone: (262) 283-3168

daniel.kozak@rochestercp.com

John Sheahan (N. WISC) Phone: 507-279-2950

john.sheahan@rochestercp.com

NATIONAL ACCOUNTS

Jeff Anderson Phone: (512) 571-6402

jeff.anderson@rochestercp.com

COMMERCIAL ACCOUNTS

Jim Weidner Phone: 507-951-4374

jweidner@moderra.com

### DISPATCH

JORDAN, MN

Mark Straub Phone: 952-492-3636 mark.straub@rochestercp.com

Becky Myre Phone: 952-492-3636 becky.myre@rochestercp.com

ROCHESTER, MN

Jaime Martinez Phone: 507-424-4693 jaime.martinez@rochestercp.com

THORP, WI

**Tanya Kapfer** Phone: 715-669-5552 tanya.kapfer@rochestercp.com

BEAVER DAM, WI

Cherey Justmann Phone: 920-386-3104 cherey.justmann@rochestercp.com

Linda Baker Phone: 920-386-3105 linda.baker@rochestercp.com

### **MANUFACTURING**

### CORP. OFFICE/ROCHESTER PRODUCTION

7200 Broadway Ave. N, Rochester, MN 55906

Phone: 507-288-8850 Fax: 507-535-1487

### BEAVER DAM PRODUCTION

W6558 Hwy 33, Juneau, WI 53039

Phone: 920-386-3333 Fax: 920-386-4612

### JORDAN PRODUCTION

3535 Bluff Drive, Jordan, MN 55352

Phone: 952-492-3636

### THORP PRODUCTION

N14665 Dickerson Ave., Thorp, WI 54771

Phone: 715-669-5552

### **SUPPORT**

Crystal Mathews (Kit Warranties & Samples)

Phone: 507-535-1482

crystal.mathews@glsindustries.net

Kevin Mensink (VP Marketing)

Phone: 651-346-9778

kevin.mensink@glsindustries.net

David Spies (Marketing Support)

Phone: 507-271-2247 david.spies@glsindustries.net

Jessica Spading (Marketing Support)

Phone: 507-535-3509

jessica.spading@glsindustries.net

Justin Rueth (Web Marketing)

Phone: 507-535-3524 justin.rueth@glsindustries.net

Kim Schumacher (Acct's Receivable, Block and Paver

Warranties)

Phone: 507-535-1493

kim.schumacher@glsindustries.net

### WEB PAGE:

https://rochestercp.com

### ON-LINE REQUEST:

https://rochestercp.com/contact

### **ON-LINE CALCULATOR:**

https://rochestercp.com/calculator

### **2024 NEW PRODUCTS:**

https://rochestercp.com/new-in-2024

Follow us on:











Corporate Office:

7200 Broadway Ave. N., Rochester, MN 55906

Phone: (507) 288-8850 Fax: (507-535-1487 www.rochestercp.com

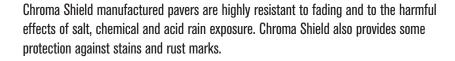




This advanced manufacturing technology provides rich and vibrant colors across all of our most popular products; Reno/Tahoe, Serano/Mezzano, Barrington/Minnetonka and our NEW Silhouette/Contours pavers. Chroma Coloring ensures consistent colors from batch to batch – pavers ordered in August will have the same consistent and vibrant color as pavers ordered in May.

All pavers except Lamont, Holland-Eco and Pacific-Eco will now have Chroma Color (facemix) coloring.

# Chroma Shield protected pavers stand up to the damaging effects of time and Mother Nature.



### What is Chroma Shield?

The Chroma Shield manufacturing process is a series of chemical reactions between the paver and the Chroma Shield solution. As pavers are demolded, a proprietary aqueous-based solution is sprayed on the surface causing a chemical/molecular reaction that creates the Chroma Shield protective layer. This new protective compound penetrates into the surface of the paver three to five millimeters deep and can only be removed with heavy abrasion/wear.

### **Chroma Shield manufactured pavers are:**

- Fade Resistant
- Stain Resistant
- Acid Rain Resistant
- Salt Resistant
- Spalling Resistant
- Inhibits Efflo and Poly Haze





# GeoCeramica® - The best of both worlds!

GeoCeramica® combines the low-maintenance and modern aesthetic of porcelain tile with the ease of installation of concrete pavers. GeoCeramica binds a 1cm porcelain tile to a concrete paver base using a proprietary Aquaferm binding agent.

### **Durable and Low Maintenance:**

For decades, professionals have valued the beauty and durability of porcelain tile. Easy to clean, stain and scratch resistant, and slip resistance make GeoCeramica a very attractive choice for any outdoor kitchen, rooftop, patio or pool deck application.

### **Easy to Install:**

GeoCeramica installs just like a traditional paver over a open-graded base, Alliance Gator Base or densely-grade base – saving you time and money compared to overlay installation. GeoCeramica pavers are manufactured with a 3mm auto spacer, joints are easily filed with Alliance Gators' G2 Gator Maxx/Super Sand or Nitro Joint Sand. Use Xtreme Edge or Mini-Pro for edging restraint.

These 24 x 24 x 1.6" H pavers can be cut with a water-cooled cut-off saw using a non-segmented diamond blade. Use a roller compactor when compacting.



# **GEOCERAMICA** PORCELAIN + PAVER (available May/June 2024)

### Surface and Edges:


- Smooth, 1cm porcelain tile bonded to a concrete paver base
- 3mm auto-spacer
- Micro-beveled tile edges, grey concrete paver base

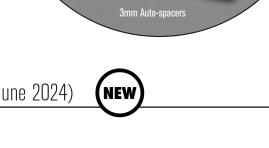
Colors: Taupe, Smoke, Pearle, Sable

### Ordering / Installation:

- Available in partial pallets, CANNOT be double stacked
- · Suitable for paths, patios, pool decks, raised decking
- Install on open-graded base, Alliance Gator Base or densely-graded base
- Use extreme care during install to prevent edge damage
- Use Alliance Gator G2 Gator Maxx/Super Sand or Nitro joint sands and Xtreme Edge or Mini-Pro for edging restraint
- Use roller compactor or buffer pad when compacting

Dimensions	Area (ea.)	Weight (ea.)	Units/pallet	Pallet Weight
24 x 24 x 1.6" H	4 sq. ft.	TBD lbs.	TBD (sq. ft.)	TBD lbs.





# BARN PLANK LANDSCAPE TILES

### **Surface and Edges:**

- Multiple faces, deep, authentic splits and detailed grain top and sides
- · Mastered off a 17th century Swiss Barn
- Strong and durable 10,000 psi wet cast concrete

Colors: Mahogany or Weathered Grey

### Ordering / Installation:

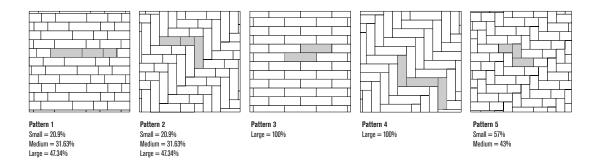
- Palletized by size, CANNOT be double stacked
- To calculate pieces divide total sq. ft. by 5.20
- · Available in partial pallets
- Suitable for paths, patios, pool decks, caps and overlays
- Gap tiles a minimum of 1/4"
- · Use roller compactor or buffer pad when compacting





Size	Dimensions	Face Area	Weight	Units/pallet	Pallet Weight
Small	15.50 x 9.75 x 2" H	1.05 sq. ft.	24 lbs.	40 (42 sq. ft.)	1,010 lbs.
Medium	23.37 x 9.75 x 2" H	1.59 sq. ft.	33 lbs.	20 (31.80 sq. ft.)	710 lbs.
Large	35 x 9.75 x 2" H	2.37 sq. ft.	52 lbs.	20 (47.40 sq. ft.)	1,090 lbs.

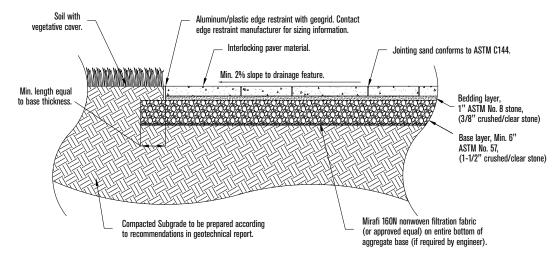
Dimensions shown are nominal. Pallet square footage is accurate, layers and bands square footages have been rounded to nearest whole number.



# BUILD FAST AND EFFICIENTLY BY USING OPEN GRADED BASE MATERIAL AND LARGE FORMAT PAVERS

Open graded paver base construction is wet- weather friendly, costs less than conventional base and can save as much as 35 labor hours per week. In six months, you could gain as much as 840 labor hours.

Choose large format pavers and install more jobs. See the time study comparison at: www.rochestercp.com/efficiency



### Design Notes:

- 1. Cross-section shown as suitable for sideways and patios.
- 2. Depth of aggregate base subject to site specific conditions such as soil conditions, groundwater levels, climate conditions, etc.
- 3. Depending on the permeability of subgrade soils, drain pipes should be placed within the aggregate base. Drainage needs should be verified with the geotechnical engineer. Drain pipes must be available to daylight via gravity flow to the surface or be connected to a catch basin.
- 4. Jointing sand that conforms to a ASTM C144 may be used in pedestrian applications. Contact your local sales representative.

# **SLATE** LANDSCAPE TILES

### **Surface and Edges:**

- Four sizes with 23 unique faces, detailed slate top, chiseled sides
- Strong and durable 10,000 psi wet cast concrete
- Unique 24" x 36" slab

Colors: Bluestone or Cascade

### Ordering / Installation:

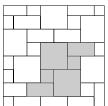
- Palletized by size, CANNOT be double stacked
- Available in partial pallets
- Suitable for paths, patios, pool decks, caps and overlays
- Gap tiles a minimum of 1/4", use roller compactor or buffer pad when compacting.



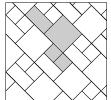


Size	Dimensions	Face Area	Weight	Units/pallet	Pallet Weight
Small	12 x 12 x 1-3/4" H	1 sq. ft.	18 lbs.	44 (44 sq. ft.)	840 lbs.
Medium	24 x 12 x 1-3/4" H	2 sq. ft.	35 lbs.	22 (44 sq. ft.)	930 lbs.
Large	24 x 24 x 1-3/4" H	4 sq. ft.	67 lbs.	22 (88 sq. ft.)	1,524 lbs.
XL (not shown)	24 x 36 x 1-3/4" H	6 sq. ft.	104 lbs.	16 (96 sq. ft.)	1,714 lbs.

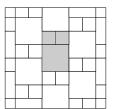
Dimensions shown are nominal. Pallet square footage is accurate, layers and bands square footages have been rounded to nearest whole number.



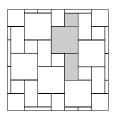
Pattern 1 Small = 14.2% Medium = 28.5%



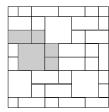
**Pattern 2** Small = 28.5% Medium = 28.5% Large = 57.1%



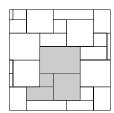
Pattern 3 Small = 33.3% Large = 66.6%



**Pattern 4** Small = 14.2% Medium = 28.5% Large = 57.1%



Pattern 5 Small = 33.3% Medium = 22.2% Large = 44.4%



Pattern 6 Small = 7.7% Medium = 15.38% Large = 30.7% XL = 46.15%

# **ANTIQUE TRAVERTINE LANDSCAPE TILES**

### Surface and Edges:

- Three sizes w/multiple unique faces, detailed travertine top and sides, smooth honed surfaces
- Strong and durable 10,000 psi wet cast concrete

Colors: Ivory or Natural


### Ordering / Installation

- Palletized by size, CANNOT be double stacked
- Available in partial pallets
- Suitable for paths, patios, pool decks and overlays
- Gap tiles a minimum of 1/4", use roller compactor or buffer pad when compacting.






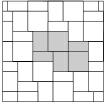
Size	Dimensions	Face Area	Weight	Units/pallet	Pallet Weight
Small	12 x 24 x 2" H	2 sq. ft.	46 lbs.	20 (40 sq. ft.)	970 lbs.
Medium	18 x 24 x 2" H	3 sq. ft.	70 lbs.	18 (54 sq. ft.)	1,310 lbs.
Large	24 x 24 x 2" H	4 sq. ft.	88 lbs.	18 (72 sq. ft.)	1,634 lbs.



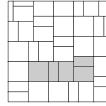
**Pattern 1** Small = 22.2% Medium = 33.3% Large = 44.4%



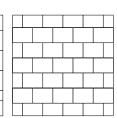
Pattern 2 Large = 100%



**Pattern 3** Small = 22.2% Medium = 33.3% Large = 44.4%



**Pattern 4** Small = 28.5% Medium = 33.3% Large = 42.8%



Pattern 5 Medium = 100%

# SILHOUETTE AND CONTOURS PAVERS



### Surface and Edges:

- Contours; textured surface, straight/chamfered edge detail, small auto-spacer
- · Silhouette; smooth surface, straight/chamfered edge detail, small auto spacer
- Whispers Technology creates multi-angled color graining mimicking nat. stone
- Chroma Color produced: vibrant facemix laver
- · Chroma Shield protected against fading, staining, wear

Colors: Beige, Flint, Mist

### Ordering / Installation:

- Three-piece, one-pallet systems, available by pallet or layer
- Suitable for paths, patios, pool decks, vehicular
- Use 6 x 12 Accent, American Brick, Colonial or Cobble Stone pavers for borders and insets
- · Use roller compactor or buffer pad when compacting





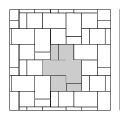


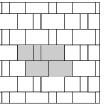


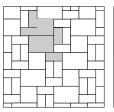
WHISPERS\*
TECHNOLOGY

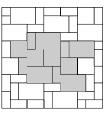
Size	Dimensions	Face Area	Units/Layer	Layers	Units/Pallet	Pallet Weight
Small	10 x 5 x 2-3/8" H	0.35 sq. ft.	4			
Medium	10 x 10 x 2-3/8" H	0.7 sq. ft.	4	10 (8.17 sq. ft.)	120 (81.77 sq. ft.)	2,260 lbs.
Large	15 x 10 x 2-3/8" H	1.04 sq. ft.	4			


Dimensions shown are nominal. Pallet square footage is accurate, layers and bands square footages have been rounded to nearest whole number.

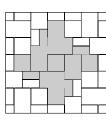












Pattern 1 Small = 16% Medium = 33% Large = 50%

Pattern 2 Small = 16% Medium = 33% Large = 50%

Pattern 3 Small = 44.4% Medium = 22.2% Large = 33.3%

Pattern 4 Small = 18% Medium = 27.2% Large = 45.5%

Pattern 5 Small = 6.2% Medium = 37.5% Large = 56.2%

Pattern 6 Small = 16.6% Medium = 33.3% Large = 50%

# SILHOUETTE XL AND CONTOURS XL SLABS



### Surface and Edges:

- · Contours; textured surface, straight/chamfered edge detail, small auto-spacer
- Silhouette; smooth surface, straight/chamfered edge detail, small auto spacer
- Chroma Color produced; vibrant facemix layer
- · Chroma Shield protected against fading, staining, wear
- · Whispers finishing creates multi-angled color and textured surfaces

Colors: Beige, Flint, Mist

### Ordering / Installation:

- Three-piece, one-pallet systems, available by pallet or layer
- Suitable for paths, patios, pool decks
- Use 6 x 12 Accent, American Brick, Colonial or Cobble Stone pavers for borders and insets
- · Use roller compactor or buffer pad when compacting







SILHOUETTE XL Smooth Surface

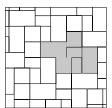




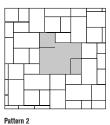


Size	Dimensions	Face Area	Units/Layer	Layers	Units/Pallet	Pallet Weight
XL Small	12 x 18 x 2-3/8" H	1.5 sq. ft.	1			
XL Medium	18 x 18 x 2-3/8" H	2.25 sq. ft.	1	10 (8.00 sq. ft.)	30 (80.0 sq. ft.)	2,230 lbs.1
XL Large	30 x 18 x 2-3/8" H	3.75 sq. ft.	1			

Dimensions shown are nominal. Pallet square footage is accurate, layers and bands square footages have been rounded to nearest whole number.



Pattern 1 XL Small = 20% XI Medium = 30% XL Large = 50%

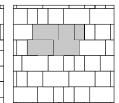


XL Small =11.20%

XL Large = 55.5%

XL Medium = 33.3%

Pattern 3 XL Small = 20% XI Medium = 30% XL Large = 50%



# **BROADMOUR** PAVERS/SLAB


### Surface and Edges:

- Smooth surface, straight/chamfered edge, radius corners, small auto spacer
- · Chroma Color produced; vibrant facemix layer
- · Chroma Shield protected against fading, staining, wear

Colors: Cascade, Glacier Creek,, Natural, Onyx


### Ordering / Installation:

- Palletized by size, available by pallet or layer
- Suitable for paths, patios, pool decks
- Use 6 x 12 Accent, American Brick, Cobble Stone or Colonial pavers for borders and insets



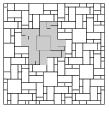
Dimensions shown are nominal. Pallet square footage is accurate, layers and bands square footages have been rounded to nearest whole number.



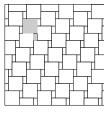




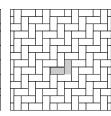
Square = 47.4%




Pattern 3 Small = 23% Large = 61.5% Square = 15.2%



Pattern 4 Small = 11.1% Square = 88.9%



Pattern 5 Herringbone; small or medium



Pattern 6 Running Bond; small or medium





### Surface and Edges:

Pattern 1

Large = 80%


Square= 20%

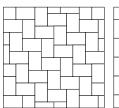
- Smooth surface, straight/chamfered edge, radius corners, small auto spacer
- Chroma Color produced; vibrant facemix layer
- · Chroma Shield protected against fading, staining, wear


Colors: Beechwood, Cascade, Glacier Creek, Santa Fe

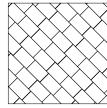
### Ordering / Installation:

- Available by pallet or layer
- Suitable for paths, patios, pool decks
- · Lifting device recommended
- Use 6 x 12 Accent, American Brick, Cobble Stone or Colonial pavers for borders and insets
- Use roller compactor or buffer pad when compacting

















# MINNETONKA AND BARRINGTON PAVERS

### Surface and Edges:

- Minnetonka; textured surface, irregular/chamfered edge, radius corners, small auto-spacer
- · Barrington; smooth surface, straight/chamfered edge, radius corners, small auto spacer
- Chroma Color produced; vibrant facemix layer
- · Chroma Shield protected against fading, staining, wear

Colors: Beechwood, Cascade, Glacier Creek, Santa Fe

### Ordering / Installation:

- Three-piece, one-pallet systems, available by pallet or layer
- Suitable for paths, patios, pool decks
- Use 6 x 12 Accent, American Brick, Cobble Stone or Colonial pavers for borders and insets
- · Use roller compactor or buffer pad when compacting



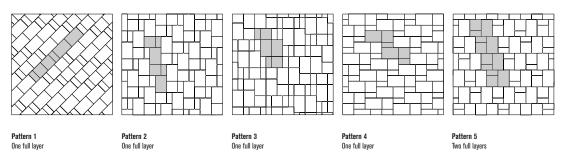




MINNETONKA = Textured Surface/Irregular Edge BARRINGTON = Smooth Surface/Straight Edge

Size	Dimensions	Face Area	Weight	Units/Layer	Layers	Units/Pallet	Pallet Weight
Small	8 x 16 x 2-3/8" H	0.89 sq. ft.	24.5 lbs	2			
Medium	16 x 16 x 2-3/8" H	1.78 sq. ft.	49 lbs.	2	10 (10.2 sq. ft.	20 (102 sq. ft.)	3,000 lbs.
Large	16 x 24 x 2-3/8" H	2.67 sq. ft.	73.5 lbs.	2			

Dimensions shown are nominal. Pallet square footage is accurate, layers and bands square footages have been rounded to nearest whole number.



# MEZZANO AND SERANO PAVERS

### Surface and Edges:

- Mezzano; textured surface, irregular/chamfered edge, radius corners, small auto-spacer
- · Serano; smooth surface, straight/chamfered edge, radius corners, small auto spacer
- Chroma Color produced; vibrant facemix layer
- · Chroma Shield protected against fading, staining, wear

Colors: Beechwood, Cascade, Glacier Creek, Santa Fe

### Ordering / Installation:

- Three-piece, one-pallet systems, available by pallet or layer
- Suitable for paths, patios, pool decks
- Use 6 x 12 Accent, American Brick, Cobble Stone or Colonial pavers for borders and insets
- Use roller compactor or buffer pad when compacting





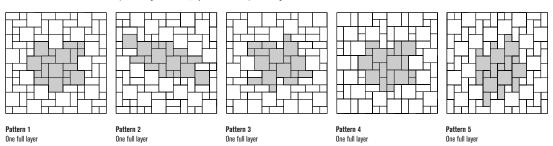




 ${\tt MEZZAN0 = \ Textured \ Surface/Irregular \ Edge}$ 

SERANO = Smooth Surface/Straight Edge

Size	Dimensions Face Area	Weight	Units/Layer	Layers	Units/Pallet Pallet Weight	
Small	6 x 6 x 2-3/8" H	0.23 sq. ft.	6 lbs.	6		
Medium	6 x 12 x 2-3/8" H	0.46 sq. ft.	13 lbs.	6	10 (9.7 sq. ft.) 180 (97 sq. ft.)	2,685 lbs.
Large	12 x 12 x 2-3/8" H	0.92 sq. ft.	25 lbs.	6		



# **COBBLE STONE** PERMEABLE PAVER

### **Surface and Edges:**

- Smooth/embossed top, radius edge/corners, large auto-spacer (high flow-rate, eco/permeable)
- · Chroma Color produced; vibrant facemix layer

Colors: Beechwood, Moonlight Grey

### Ordering / Installation

- Four-piece, one-pallet system, available by pallet or layer
- Suitable for paths, patios, pool decks, vehicular
- Use plate or roller compactor when compacting




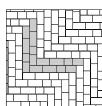





Size	Dimensions	Face Area	Units/Layer	Layers	Units/Pallet	Pallet Weight
Small	7 x 6 x 2-3/8" H	0.29 sq. ft.	8			
Medium	9 x 6 x 2-3/8" H	0.36 sq. ft.	8	8 (12.33 sq. ft.)	192 (98.7 sq. ft.)	2,550 lbs.
Large	10 x 6 x 2-3/8" H	0.42 sq. ft.	8	0 (12.00 sq. 1t.)	132 (30.1 34.11.)	2,000 103.
X Large	12 x 6 x 2-3/8" H	0.48 sq. ft.	8			

Dimensions shown are nominal. Pallet square footage is accurate, layers and bands square footages have been rounded to nearest whole number.







# **AMERICAN BRICK PAVER**

### Surface and Edges:

- Multiple faces, smooth/embossed top, radius edge/corners, NO auto-spacer
- Chroma Color produced; vibrant facemix layer
- Chroma Shield protected against fading, staining, wear

Colors: Brown, Buff, Onyx

### Ordering / Installation:


- One size, available by pallet or layer
- Designed for borders, accents and insets
- Use roller compactor or buffer pad when compacting

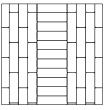








Size	Dimensions	Face Area	Weight	Units/Layer	Layers	Units/Pallet	Pallet Weight
One Size	8 x 2.5 x 2-3/8" H	0.14 sq. ft.	3 lbs.	60	10 (8.4 sq. ft.)	600 (84 sq. ft.)	1,800 lbs.











# 6 x 12 ACCENT PAVERS

### Surface and Edges: (Two styles)

- Embossed surface; irregular/chamfered edge, radius corners, small auto-spacer
- OR Smooth surface; straight/chamfered edge detail, small auto spacer
- Chroma Color produced; vibrant facemix layer
- · Chroma Shield protected against fading, staining, wear

Colors: Brown, Natural, Onyx, (Buff smooth only)

### Ordering / Installation:

- Specify embossed or smooth surface, available by pallet or layer
- Designed for use with Minnetonkas, Barrington, Mezzano, Serano pavers
- Suitable for paths, patios, pool decks, border/insets, vehicular
- Use roller compactor or buffer pad when compacting







Surface	Dimensions	Face Area	Weight	Units/Layer	Layers	Units/Pallet	Pallet Weight
Smooth	6 x 12 x 2-3/8" H	0.46 sq. ft.	13 lbs.	21	10 (9.7 sq. ft.)	210 (97 sq. ft.)	2,780 lbs.
Embossed	6 x 12 x 2-3/8" H	0.46 sq. ft.	13 lbs.	21	10 (9.7 sq. ft)	210 (97 sq. ft.)	2,780 lbs.

Dimensions shown are nominal. Pallet square footage is accurate, layers and bands square footages have been rounded to nearest whole number.

### **SEE PAGES 18/19 for BORDERS & ACCENTING GUIDE**

# **RENO** AND **TAHOE** PAVERS

### Surface and Edges:

- Tahoe; textured surface, irregular/chamfered edge detail, small auto-spacer
- · Reno; smooth surface, straight/chamfered edge detail, small auto spacer
- Chroma Color produced; vibrant facemix layer

Colors: Beechwood, Cascade, Glacier Creek, Santa Fe

### Ordering / Installation:

- Three-piece, one-pallet systems, available by pallet or layer
- Suitable for paths, patios, pool decks, vehicular
- Use 6 x 12 Accent, American Brick, Cobble Stone or Colonial pavers for borders and insets TAHOE = Textured Surface/Irregular Edge
- Use roller compactor or buffer pad when compacting








RENO = Smooth Surface/Straight Edge

Size	Dimensions	Face Area	Units/Layer	Layers	Units/Pallet	Pallet Weight
Small	5 x 10 x 2-3/8" H	0.33 sq. ft.	8			
Medium	10 x 10 x 2-3/8" H	0.67 sq. ft.	6	8 (11.75 sq. ft)	152 (94 sq. ft.)	2,525 lbs.
Large	15 x 10 x 2-3/8" H	1.01 sq. ft.	5			

Dimensions shown are nominal. Pallet square footage is accurate, layers and bands square footages have been rounded to nearest whole number.



Patterns shown use one complete pallet layer (11.75 sq. ft.).

# **COLONIAL PAVERS**

### **Surface and Edges:**

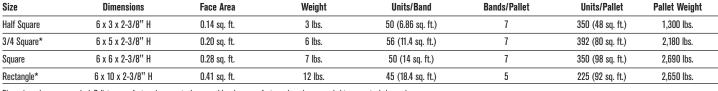
- Dimpled top, straight/irregular edge detail, small auto-spacer
- · Chroma Color produced; vibrant facemix layer

Colors: Beechwood, Moonlight Grey and


\*3/4 sq. and Rectangle in Brown, Buff, Onyx; w/Chroma Shield

### Ordering / Installation:


- Palletized separately, available by pallet or band
- Suitable for paths, patios, pool decks, vehicular
- Use 6 x 12 Accent, Colonial 3/4 Square or Rectangle, American Brick or Cobble Stone pavers for borders and insets
- Use roller compactor or buffer pad when compacting




Dimensions shown are nominal. Pallet square footage is accurate, layers and bands square footages have been rounded to nearest whole number.




Pattern 1 Square = 25% Rectangle = 75%




Pattern 2 Square = 25% Rectangle = 75%



Pattern 3 Half square = 14.81% Square = 29.63% Rectangle = 55.56%



Pattern 4 Half square = 13.37% 3/4 square = 19.75% Square = 26.75% Rectangle = 40.13%



Pattern 5 Half square = 23% 3/4 square = 38% Rectangle = 38%

# **LAMONT PAVERS**

### Surface and Edges:

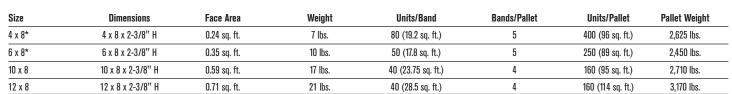
- $\bullet$  Tumbled/aged appearance, straight edge detail, NO auto-spacer
- Thru-mix color; non-facemix

Colors: Antique Brown, Beechwood, Sierra Grey, and


\*4 x 8 and 6 x 8; Brown, Buff, Onyx

### Ordering / Installation:


- · Palletized separately, available by pallet or band
- · Suitable for paths, patios, pool decks, vehicular
- Use 6 x 12 Accent, American Brick or Cobble Stone pavers for borders and insets
- Use plate or roller compactor when compacting




Dimensions shown are nominal. Pallet square footage is accurate, layers and bands square footages have been rounded to nearest whole number.

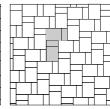


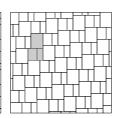
Pattern 1



Pattern 2













# **HOLLAND PAVERS**


### **Surface and Edges:**

- · Larger than typical Hollands
- · Smooth top, beveled edge, small auto-spacer
- Chroma Color produced; vibrant facemix layer


Colors: Antique Copper, Beechwood, Brown, Buff, Moonlight Grey, Rosewood, Natural, Onyx w/Chroma shield




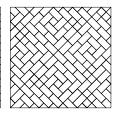
- Available by pallet or band
- Suitable for paths, patios, pool decks, vehicular
- Use 6 x 12 Accent, American Brick or Cobble Stone pavers for borders and insets
- Use plate or roller compactor when compacting





Dimensions shown are nominal. Pallet square footage is accurate, layers and bands square footages have been rounded to nearest whole number.











Pattern 1

attern 2

Pattern 3

Pattern 4

Pattern 5

# HOLLAND-ECO PERMEABLE PAVER

### Surface and Edges:

- Smooth top, beveled edge, large auto-spacer (high flow-rate, eco/permeable)
- Thru-mix color; non-facemix

Colors: Beechwood, Moonlight Grey

### Ordering / Installation

- Two-piece, one-pallet system, available by pallet
- Suitable for paths, patios, pool decks, vehicular
- Palletized for machine installation
- Compatible with 8cm Pacific-Eco paver
- Use plate or roller compactor when compacting





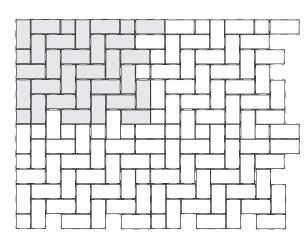
Size	Dimensions	Face Area	Weight	Units/Layer	Layers	Units/Pallet	Pallet Weight
Rectangle	5 x 10 x 3-1/8" H	0.33 sq. ft.	13 lbs.	28	8 (10.37 sa. ft.)	280 (83 sq. ft.)	3,050 lbs.
Square	5 x 5 x 3-1/8" H	0.165 sq. ft.	6.5 lbs.	7	o (10.37 Sq. 11.)	200 (03 84. 11.)	

Dimensions shown are nominal. Pallet square footage is accurate, layers and bands square footages have been rounded to nearest whole number.



Holland-Eco pallet layer.

Break bond by removing smalls and turning large units.



# PACIFIC-ECO PERMEABLE PAVER

### Surface and Edges:

- Smooth top, beveled edge, large auto-spacer (high flow-rate, eco/permeable)
- Thru-mix color; non-facemix

Colors: Beechwood, Moonlight Grey

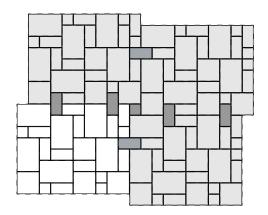
### Ordering / Installation

- Four-piece, one-pallet system, available by pallet or layer
- Suitable for paths, patios, pool decks, vehicular
- Palletized for machine installation
- Compatible with 8cm Holland-Eco paver
- Use plate or roller compactor when compacting

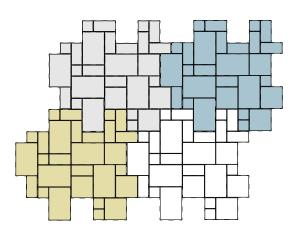




Size	Dimensions	Face Area	Weight	Units/Layer	Layers	Units/Pallet	Pallet Weight
Sm. Square	5 x 5 x 3-1/8" H	0.17 sq. ft.					
Lg. Square	10 x 10 x 3-1/8" H	0.7 sq. ft.			- (-a !! )		
Sm. Rectangle	5 x 10 x 3-1/8" H	.35 sq. ft.		28 (13.44 sq. ft.)	7 (425 lbs.)	224 (94 sq. ft.)	2,975 lbs.
Lg. Rectangle	15 x 10 x 3-1/8" H	1.04 sq. ft.					




Pacific-Eco pallet pattern for machine install. Knit with Holland-Eco.



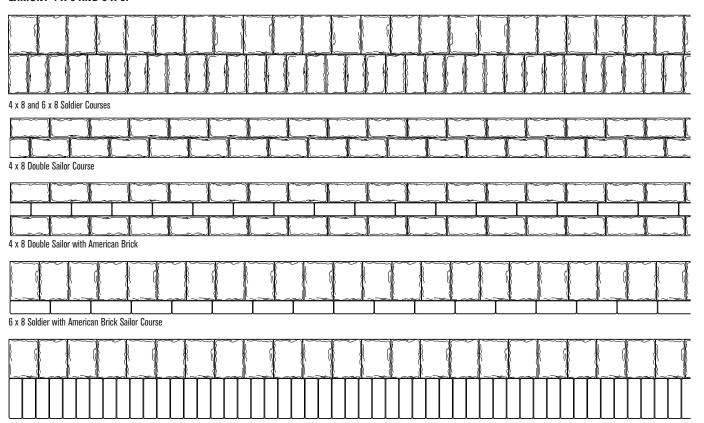
 $\label{layer} \mbox{Pacific-Eco pallet layer for conventional install. Pattern uses one full layer.}$ 

# **ACCENTING** AND **BORDER** PAVERS

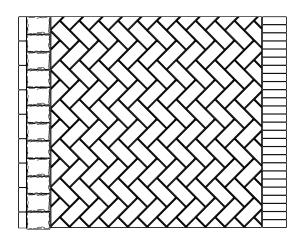
With the exception of Pacific-Eco and Holland-Eco, all our pavers are 6cm in height – making it easy to mix and match products for accenting and edging to meet your design goals. The endless combinations of all our paver shapes, colors and textures give designers complete freedom to make their hardscape designs truly exceptional.



### **LAMONT 4 X 8 AND 6 X 8:**

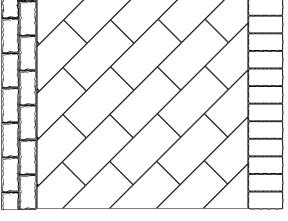






6 x 8 Lamont Soldier + American Brick Sailor Course

American Brick Soldier 6 x 12 Accent Field



4 x 8 Lamont Double Sailor Course

6 x 12 Accent Soldier Course 12 x 24 Field

# **PORCELAIN TILES**

### Surface and Edges:

- Solid, 2cm porcelain; highly resistant to chemicals, staining, fading and scratching/heavy wear
- · Slip resistant, smooth surface, micro-beveled edge, NO spacer-bars

# **N** daltile

### Ordering and Installation:

- Order by color/size, available by carton
- Suitable for paths, patios, elevated decks, rooftops, pool decks, overlays
- Use extreme care to prevent edge damage, use roller compactor or buffer pad when compacting
- Random visuals enhance the natural beauty of this product. To achieve optimal results, all tile should be selected from multiple cartons and shading and graphic arrangement planned prior to installation.
- Dry Laying on Grass: The gaps between the slabs should be chosen depending on the overall desired aesthetic.
- <u>Dry Laying on Gravel</u>: Gaps of at least 3/16" (5 mm) should be left between slabs, using spacers to set the correct width. Joint may be left empty or filled with fine sand, polymeric sand specifically formulated for porcelain tile or small, clean aggregate, depending on the joint width and desired aesthetic.
- Dry Laying on Sand: The gaps between the slabs should be chosen depending on the overall desired aesthetic.
- Laying on Screed with Adhesive: Slabs must be laid with open joints of variable width of no less than 3/16" (5 mm).
- Raised Pavings: Pedestal contains correct tile spacers for application.

Sizes, Packaging: For available colors, visit: https://www.daltile.com/xteriors/tread-pavers

Name	Appearance	Shape	Dimensions	Packaging
Ambassador™	Lineal Quartzite (2 colors)	Rectangle	16 x 48 x 13/16" H	5.16 sq. ft., 1/carton
Assemble™	Agglomerate Stone (3 colors)	Square	32 x 32 x 13/16" H	6.89 sq. ft., 1/carton
Commissary™	Wood (5 colors)	Rectangle & Square**	16 x 48 x 13/16" H	5.16 sq. ft., 1/carton
Delegate™	Compressed Slate (2 colors)	Rectangle	20 x 40 x 13/16" H	5.38 sq. ft., 1/ carton
Dignitary™	French Limestone (3 colors)	Square	24 x 24 x 13/16" H	7.76 sq. ft., 2/carton
Diplomacy™	Belgian Bluestone (2 colors)	Square (special order)	24 x 24 x 13/16" H	7.76 sq. ft., 2/carton
Diplomacy™	Belgian Bluestone (2 colors)	Rectangle	20 x 40 x 13/16" H	5.38 sq. ft., 1/carton

<sup>\*\*</sup> Deputy Grey and Regent Honey colors also available in 24 x 24 x 13/16" H. Dimensions shown are nominal.

Colors: For available colors, visit: https://www.daltile.com/xteriors/tread-pavers





www.daltile.com/xteriors

# **2cm Porcelain Tile vs. other Outdoor Flooring Products**

FEATURE	PORCELAIN PAVERS	CLAY BRICK PAVERS	CAST IN PLACE	CONCRETE PAVERS	NATURAL STONE
Stain Resistance	HIGH	Medium	Low	Low	Low
UV Resistance	WILL NOT FADE	High	Low	Low	High
Scratch Resistance	HIGH	Medium	Low	Low	Low
Freeze Thaw Resistance	FREEZE THAW PROOF	Medium	Low	Low	Low
De-Icing Salt Resistance	HIGH	Medium	Low	Low	Low
Acid Resistance	HIGH	Low	Low	Low	Low
Water Absorption (ASTM #373)	< 0.5%	< 8%	< 10%	< 5%	< 5%
Sealing	NEVER	No	Recommended	Recommended	Recommended
Compressive Strength (Psi)	> 30,000	> 8,000?	> 2,500 residential / >4,000 commercial	> 8,000	1,800–19,000*
Weight (lbs/sf)	9	21 – 31	12.5	27 - 36	15-50*

<sup>\*\*</sup>Varies by stone

Applications Target DCOF Wet P

Exterior Floor Applications (including pool decking & other wet areas with minimal footwear)

0.60

Ramps & Inclines

0.65

A DCOF (Dynamic Coefficient of Friction) value of 0.42 is the standard for tiles specified for level interior spaces expected to be walked upon when wet, as stated in ANSI A137.1-A326.3. For more information about DCOF and the DCOF AcuTest $^{TM}$ , visit daltile.com/DCOF.

APPLICATION NOTES: Suitable for exterior applications in freezing and non-freezing climates, when proper installation methods are followed.

**NOTES:** Since there are variations in all fired ceramic and natural products, tile and trim supplied for your particular installation may not match samples. Final confirmation should be made from actual tiles and trim prior to installation. Manufactured in accordance with ANSI A137.1 standards. For additional information refer to "Factors to Consider" at: daltile.com/ Factors.


### **Performance**

	ASTM#	Paver Result
Water Absorption	C373	< 0.5%
Breaking Strength	C648	> 1000 lbs
Scratch Hardness	MOHS	8.0
Chemical Resistance	C650	Resistant
Abrasion Resistance	C1027	N/A

For addition on test results, visit us at: daltile.com/information/TestResults

Porcelain is the most resilient outdoor flooring product available.

- UV-resistant
- Scratch and stain resistant
- Chemical and fire-resistant
- Freeze/thaw-resistant
- Slip-resistant



# **CLASSIC® 6 AND 8 RETAINING WALLS**

### Ordering and Installation:

- Specify 6 or 8" height, straight or beveled face
- Strong and versatile, efficient to build, one-unit system
- Matching half and corner block (2-3 day lead time req'd.)
- 1.0" setback; adjustable
- Cap with 3" or 4" Universal or Chiseled Cap
- Available by layer or pallet

### Classic 6 Colors: (straight or beveled face):

- Bluestone
- Sandstone Brown
- Santa Fe

Classic 6 Colors: (straight face)

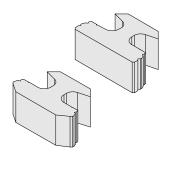
- Charcoal
- Grey
- Sandstone

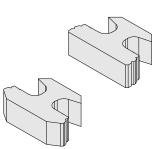


- Grey
- Sandstone

### Classic 8 Colors (straight face)

- Charcoal
- Sandstone Brown





**ROCKWOOD** 

RETAINING WALLS

Classic 6 Blocks	Dimensions	Face Area	Weight	Units/Layer	Layers	Units/Pallet	Pallet Weight
Straight Face	18 x 12 x 6" H	0.75 sq. ft.	64 lbs.	12	3	36 (27 sq. ft.)	2,354 lbs.
Straight Base (grey only)	18 x 12 x 6" H	0.75 sq. ft.	64 lbs.	12	3	36 (27 sq. ft.)	2,354 lbs.
Beveled Face	18 x 12 x 6" H	0.75 sq. ft.	60 lbs.	12	3	36 (27 sq. ft.)	2,210 lbs.
Half-Block	9 x 12 x 6" H	0.38 sq. ft.	30 lbs.	12	1	12 (4.56 sq. ft.)	410 lbs.
Corner Block	13 x 5.5 x 6" H	0.54 sq. ft.	32 lbs.	12	1	12 (6.48 sq. ft.)	434 lbs.

To estimate number of units, divide total sq. ft. by 0.75 for Classic 6.

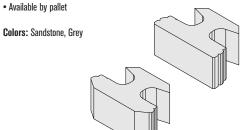
Classic 8 Blocks	Dimensions	Face Area	Weight	Units/Layer	Layers	Units/Pallet	Pallet Weight
Straight Face	18 x 12 x 8" H	1.0 sq. ft.	85 lbs.	12	3	36 (36 sq. ft.)	3,110 lbs.
Straight Base (grey only)	18 x 12 x 8" H	1.0 sq. ft.	85 lbs.	12	3	36 (36 sq. ft.)	3,110 lbs.
Beveled Face	18 x 12 x 8" H	1.0 sq. ft.	79 lbs.	12	3	36 (36 sq. ft.)	2,895 lbs.
Half-Block	9 x 12 x 8" H	0.5 sq. ft.	39 lbs.	12	1	12 (6 sq. ft.)	518 lbs.
Solid Corner Block**	18 x 9 x 8" H	1.0 sq. ft.	100 lbs.	5	4	20 (20 sq. ft.)	2,050 lbs.

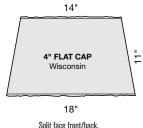
Corners are split on one long and one short side. \*\* Rochester and Beaver Dam only. Dimensions shown are nominal.

# **CLASSIC® 8 DOT** RETAINING WALL AND CAPS


### Ordering and Installation:

- Straight face, 1" setback; adjustable
- · Beveled face is SPECIAL ORDER and can be made in any color. Minimum quantity required, customer must take entire production run. Returns not allowed.
- Iowa, Minnesota and Wisconsin DOT approved
- · Manufactured in Thorp, WI









Split face front.						
Spec'd in	MN	and	IA.			

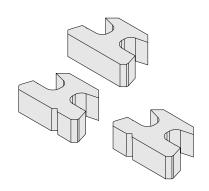
DOT Blocks/Caps	Dimensions	Face Area	Weight	Units/Layer	Layers	Units/Pallet	Pallet Weight
Straight Face	18 x 12 x 8" H	1.0 sq. ft.	87 lbs.	12	3	36 (36 sq. ft.)	3,182 lbs.
Beveled Face*	18 x 12 x 8" H	1.0 sq. ft.	82 lbs.	12	3	36 (36 sq. ft.)	3,002 lbs.
4" Flat Cap (WI)	18/14 x 11 x 4" H	1.33 ln. ft.	55 lbs.	9	5	45 (60 In. ft.)	2,520 lbs.
4" Peaked Cap (MN and IA)	18 W x 12 x 4" H	1.5 ln. ft.	70 lbs.	8	4	32 (48 In. ft.)	2,290 lbs.

# **CLASSIC COLONIAL® 6 RETAINING WALL**

### Ordering and Installation:

- Multi-unit appearance, rustic face
- · A strong and versatile, efficient to build, one-unit system
- Matching base, corner and half blocks (2-3 day lead time req'd.)
- Cap with 4" Universal or Chiseled Cap
- 1.0" setback; adjustable
- To estimate number of Classic Colonial 6 units, divide total sq. ft. by 0.75
- Colonial 18 and 6/12 18 units are palletized separately
- Available by layer or pallet

Colors: Bluestone, Santa Fe, Sandstone Brown





Blocks	Dimensions	Face Area	Weight	Units/Layer	Layers	Units/Pallet	Pallet Weight
Colonial 18	18 x 12 x 6" H	0.75 sq. ft.	60 lbs.	12	3	36 (27 sq. ft.)	2,260 lbs.
Colonial 6/12	18 x 12 x 6" H	0.75 sq. ft.	60 lbs.	12	3	36 (27 sq. ft.)	2,260 lbs.
Base Block	18 x 12 x 6" H	0.75 sq. ft.	60 lbs.	12	3	36 (27 sq. ft.)	2,260 lbs.
Half-Block	9 x 12 x 6" H	0.38 sq. ft.	30 lbs.	12	1	12 (4.56 sq. ft.)	410 lbs.
Corner Block	13 x 5.5 x 6" H	0.54 sq. ft.	32 lbs.	12	1	12 (6.48 sq. ft.)	434 lbs.

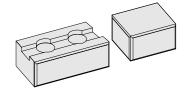
Dimensions shown are nominal

# **OLYMPIC** RETAINING WALL

### Ordering and Installation:

- Single-unit, smooth surface w/ dramatic beveled edges
- Partial cores with channel/anchor bar design, matching corner/pillar block
- Builds vertical, freestanding garden/retaining walls, planters, seatwalls and outdoor living features
- Cap with Contemporary Wall cap
- Available by pallet

Colors: Beechwood, Cascade, Onyx



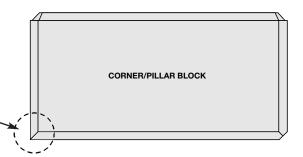


Pallet	Size	Area	Unit Weight	Units/Pallet	Pallet Weight
Wall	17 x 10 x 6" H	0.72 sq. ft.	67 lbs.	48 (34.5 sq. ft.)	3,266 lbs.
Seatwall/Corner/Pillar	12 x 10 x 6" H	0.50 sq. ft.	57 lbs.	48 (24 sq. ft.)	2,785

Dimensions shown are nominal.



IMPORTANT: Olympic corner/pillar blocks
have one non-beveled bottom edge. Install
blocks so this side is NOT exposed in
freestanding wall, pillar and corner construction.

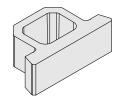


# PREMIER 6 RETAINING WALL

### Ordering and Installation:

- · Easy-to-handle for increased efficiencies in the field
- Straight-thru core design; cores fill quickly & easily
- Straight-split face, 0.50" (4.7°) setback
- Ability to construct tight radius turns
- Cap with 3" or 4" Universal or Chiseled Cap
- · Available by pallet

Colors: Bluestone, Santa Fe, Onyx





Blocks	Dimensions	Area	Unit Weight	Units/Pallet	Pallet Weight
Wall	18 x 12 x 6" H	0.74 sq. ft.	43.5 lbs.	45 (33.3 sq. ft.)	2,010 lbs.
Corner (solid)	16 x 8 x 6" H	0.66 sq. ft.	74.5 lbs.	20 (13.2 sq. ft.)	1,540 lbs.

Dimensions shown are nominal.

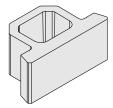
# PREMIER 8 RETAINING WALL



### Ordering and Installation:

- Easy-to-handle for increased efficiencies in the field
- Straight-thru core design; cores fill quickly & easily
- Straight-split face, 1.0" (7°) setback
- Ability to construct tight radius turns
- Cap with 4" Universal or Chiseled Cap
- Available by pallet

Colors: Sandstone, Sandstone Brown, Charcoal, Grey



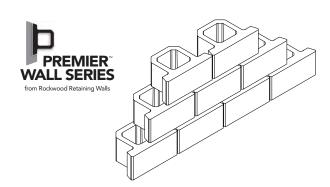
ROCKWOOD RETAINING WALLS A better way.

Blocks	Dimensions	Face Area	Weight	Units/Layer	Layers	Units/Pallet	Pallet Weight
Premier 8	18 x 12 x 8" H	1 sq. ft.	57 lbs.	9	5	45 (45 sq. ft.)**	2,615 lbs.
Solid Corner*	18 x 9 x 8" H	1 sq. ft.	100 lbs.	5	4	20 (20 sq. ft.)	2,050 lbs.

Corners are split on one long and one short side. \*Rochester and Beaver Dam only. Dimensions shown are nominal. \*\* 36 units/pallet from Rochester, 2,102 lb. pallet.

This revolutionary block design makes Premier the most efficient SRW blocks ever. Weighing nearly half that of comparable SRW's, they beat all other block systems for freight efficiencies and ease of construction.

- Easy to handle for increased efficiencies in the field
- No cumbersome/expensive pins or clips
- Capable of tight radius turns
- Significant freight advantages, more sq. ft. per truckload
- Manufactured in accordance with ASTM C1372.



Straight-thru cores fill easily to create vertical stone columns, giving Premier incredible connection strength and resistance to shear.

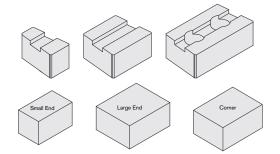


# **VINTAGE 6** RETAINING WALLS

### Ordering and Installation:

- Three-piece system, all sizes on one pallet
- Spilt-faced, tumbled vertical wall system with anchor bar connection
- Builds straight or 8' radius without cutting
- · Builds freestanding or retaining walls
- End blocks are split three sides, corner/pillar block split two sides
- Order Split face or tumbled
- Available by set, or pallet

Colors: Beechwood, Bluestone, Cascade, Santa Fe







Blocks	Dimensions	Face Area	Weight	Pallets	Pallet Weight
Small (S)	6 x 10 x 6" H	0.25 sq. ft.			
Medium (M) (sold in sets)	12 x 10 x 6" H	0.50 sq. ft.	137.5 lbs.	20 sets (30 sq. ft.)	2,790 lbs.
Large (L)	18 x 10 x 6" H	0.75 sq. ft.			
Small End block (SE)	6 x 10 x 6" H	0.42 sq. ft.	01 E0 II	0+- (10 (+)	700 IL-
Large End block (LE) (sold in sets)	12 x 10 x 6" H	0.83 sq. ft.	81.50 lbs.	8 sets (10 sq. ft.)	702 lbs.
Corner/Pillar Block (full pallets only)	12 x 9 x 6" H	0.50 sq. ft.	48 lbs.	30 (15 sq. ft.)	1,490 lbs.

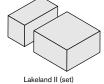
Dimensions shown are nominal.

# **LAKELAND** RETAINING WALLS

### Ordering and Installation:

- Tumbled, three-piece, two-pallet system
- Builds vertical, freestanding garden/retaining walls, planters, seatwalls and outdoor living features
- · Builds right angles and straight walls
- Cap with 3" or Chiseled Cap
- To estimate number of units, divide total sq. ft. by 0.33
- Available by pallet

Colors: Beechwood, Bluestone, Cascade, Santa Fe, Onyx (Standard available non-tumbled in Onyx)









Blocks Weiaht Units/Pallet Pallet Weight **Dimensions Face Area** Layers Lakeland Small 4 x 8 x 4" H 0.33 sq. ft. 2,530 lbs. (2 piece sets) 31 lbs. 4 (20 sets) 80 sets (26 sq. ft.) Lakeland Medium 8 x 8 x 4" H 12 x 8 x 4" H Lakeland Standard 0.33 sq. ft. 31 lhs. 4 (20 units) 80 (26 sq. ft.) 2.530 lbs.

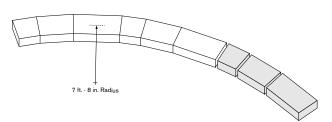
Dimensions shown are nominal.

# RIVERLAND RETAINING WALL

### Ordering and Installation:

- Tumbled, three-piece, one-pallet system
- Builds 7 foot 8 inch radius without cutting
- Cap with 3" or Chiseled Cap
- Available by pallet

Colors: Beechwood, Bluestone, Cascade, Santa Fe, Onyx







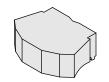
Blocks	Size	Face Area	Weight	Layers	Units/Pallet	Pallet Weight
Riverland Small	8 x 8 x 4" H					
Riverland Medium (3 piece sets)	12 x 8 x 4" H	1.0 sq. ft.	90 lbs.	6 (5 sets)	30 (30 sq. ft.)	2,750 lbs.
Riverland Large	16 x 8 x 4" H					

# **COTTAGE STONE RETAINING WALL**

### Ordering and Installation:

- Trapezoid design, split face front/back, beveled face,
- Curved bottom aids fast install, ideal for small garden walls, tree rings and planters
- Rear-lip creates 0.5" setback
- Cap with Mini-Cap
- · Available by pallet, pallets cannot be double stacked

Colors: Charcoal, Grey, Sandstone, Sandstone Brown





Blocks	Dimensions	Face Area	Weight	Units/Layer	Layers	Units/Pallet	Pallet Weight
Cottage Stone	12 x 8.5 x 4" H	0.33 sq. ft.	25 lbs.	16	6	96 (31.68 sq. ft.)	2,450 lbs.
To estimate number of	units, divide total sq. ft. by 0.33						
Mini-Cap	8/6 x 9.25 x 3" H (Front)	0.67 In. ft.	15.2 lbs.	52	2	104 (60 ln. ft.)	1,630 lbs.

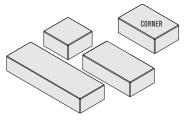
Dimensions shown are nominal. To estimate Mini-Cap, divide wall length by 0.58

# **CONTEMPORARY** RETAINING WALL

### Ordering and Installation:

- Three-piece set, one-pallet system
- Matching Corner/Pillar and Cap blocks
- Builds vertical, freestanding garden/retaining walls, planters, seatwalls and outdoor living features
- Available by pallet

Colors: Beechwood, Cascade, Onyx





Block	Dimensions	Face Area	Weight	Layers	Units/Pallet	Pallet Weight
Small	8 x 8 x 4" H					
Medium	16 x 8 x 4" H	1.33 sq. ft./set	122 lbs./set	5 (4 sets ea.)	20 sets (26.6 sq. ft.)	2,480 lbs.
Large	24 x 8 x 4" H					
Corner/Pillar Block	12 x 8 x 4" H	0.33 sq. ft	35 lbs.	4 (20 units)	80 (26.6 sq. ft.)	2,850 lbs.
Contemporary Wall Cap	24 W x 12 x 2-3/8" H	2 In. ft.	50 lbs.	6 (8 units)	48 (96 In. ft.)	2,450 lbs

Dimensions shown are nominal.

# BARN PLANK GARDEN WALL

### Surface and Edges:

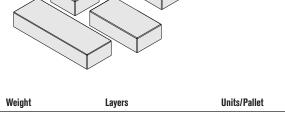
- · Deep splits, radius edges with detailed grain top, sides and ends
- Strong and durable 10,000 psi wet cast concrete

Colors: Mahogany or Weathered Grey



- · Lifting device recommended
- · Available by pallet







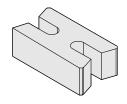
# SPECIAL ORDER PRODUCTS can be made in any color. Set-up fee and minimum quantity required, customer must take entire production run. Returns not allowed.

# STONEHEDGE 6 RETAINING WALL (special order)

### Ordering and Installation:

- Split-face front and back
- Vertical system, anchor bar integrates with Classic block systems
- Creates seatwalls, enclosures and privacy walls
- To estimate number of units, divide total sq. ft. by 0.75

Color: Special Order





Blocks	Dimensions	Face Area	Weight	Units/Layer	Layers	Units/Pallet	Pallet Weight
Straight	18 x 10 x 6" H	0.75 sq. ft.	64 lbs.	8	3	24 (18 sq. ft.)	1,586 lbs.

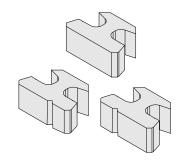
Dimensions shown are nominal.

# **CLASSIC COLONIAL® 8** RETAINING WALL (special order)

### Ordering and Installation:

- Multi-unit appearance, rustic face
- · A strong and versatile, efficient to build, one-unit system
- Matching base, corner and half blocks (2-3 day lead time reg'd.)
- Cap with 4" Universal or Chiseled Cap
- 1.0" setback; adjustable
- Order Colonial 18 and 6/12 18 units separately

Color: Special Order



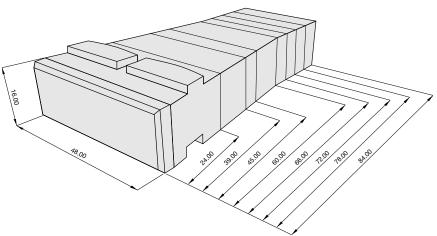


Blocks	Dimensions	Face Area	Weight	Units/Layer	Layers	Units/Pallet	Pallet Weight
Colonial 18	18 x 12 x 8" H	1.0 sq. ft.	85 lbs.	12	3	36 (36 sq. ft.)	3,110 lbs.
Colonial 6/12	18 x 12 x 8" H	1.0 sq. ft.	85 lbs.	12	3	36 (36 sq. ft.)	3,110 lbs.
Base Block (grey only)	18 x 12 x 8" H	1.0 sq. ft.	85 lbs.	12	3	36 (36 sq. ft.)	3,110 lbs.
Half-Block	9 x 12 x 8" H	0.50 sq. ft.	39 lbs.	12	1	12 (6 sq. ft.)	518 lbs.
Corner Block	13 x 5.5 x 8" H	0.72 sq. ft.	40 lbs.	12	1	12 (8.64 sq. ft.)	530 lbs.

### Ordering and Installation:

- Strong, wet cast blocks; 1,457 to 4,088 lbs. ea.
- 24" to 84" D x 48" W x 16" H
- Regular corner and cap blocks
- Half block (24" or 39" deep)
- Full fence or full high end/cap blocks
- Passed current Wisconsin and Minnesota DOT requirements
- Order by size/face style, by each

Color: Natural/grey; stain after installation



Block	Size W x D x H	Face Area	Unit Weight
Full Base Block - 24"	48 x 24 x 16" H	5.33 sq. ft.	1,457 lbs.
Full Base Block - 39"	48 x 39 x 16" H	5.33 sq. ft.	2,201 lbs.
Full Base Block - 45"	48 x 45 x 16" H	5.33 sq. ft.	2,491 lbs.
Full Base Block - 60''	48 x 60 x 16" H	5.33 sq. ft.	3,115 lbs.
Full Base Block - 66"	48 x 66 x 16" H	5.33 sq. ft.	3,416 lbs.
Full Base Block - 72"	48 x 72 x 16" H	5.33 sq. ft.	3,660 lbs.
Full Base Block - 78"	48 x 78 x 16" H	5.33 sq. ft.	3,902 lbs.
Full Base Block - 84"	48 x 84 x 16" H	5.33 sq. ft.	4,088 lbs.
Full Top Block - 24''	48 x 24 x 16" H	5.33 sq. ft.	971 lbs.
Regular Corner	48 x 24 x 16" H	5.33 sq. ft.	1,401 lbs.
Corner Top	48 x 24 x 16" H	5.33 sq. ft.	1,103 lbs.
Half Block 24''	48 x 24 x 16" H	5.33 sq. ft.	667 lbs.
Half Block 39''	48 x 36 x 16" H	5.33 sq. ft.	973 lbs.
Capstone	48 x 26 x 6.5" H	2.16 sq. ft.	551 lbs.
Fence Middle Block	16 x 48 x 24" H	2.66 sq. ft.	1,449 lbs.
Fence Middle End Block	16 x 48 x 24" H	2.66 sq. ft.	1,476 lbs.
Half Fence Middle End Block	16 x 24 x 24" H	2.66 sq. ft.	709 lbs.
Guardrail Middle Block	16 x 48 x 24" H	2.66 sq. ft.	1,373 lbs.







# **OUTCROPPING** RETAINING WALL

### Ordering and Installation:

- Strong, wet cast wall blocks for serious performance and curb appeal
- 6", 12", 18" and 24" heights
- Fourteen unique shapes in 2' to 6' widths
- 15° setback (3")
- Lifting device required, available for purchase or rent (53 lbs.)
- Use Rosetta Technical Guide for patterns/installation
- Available by pallet

Colors: Copper Canyon, Fond du Lac, Pacific Grey



Pallets	Dimensions	Area/Pallet	Pallet Weight
Pallet A	3.5' x 1' H - 4' x 1' H - 5' x 1' H - 5.5' x 1' H	18 sq. ft.	4,000 lbs.
Pallet B	2' x .5' H - 3' x .5' H - 3' x 1' H - 4' x .5' H - 4.5' x 1' H - 6' x 1' H	18 sq. ft.	4,000 lbs.
Pallet C	2' x .5' H - 3' x .5' H - 5' x 1.5' H - 4' x 2' H	18 sq. ft.	4,000 lbs.
Corner Pallet (3/pallet)	30" x 4' x 1' H	19.5 sq. ft.	3,650 lbs.

Dimensions shown are nominal.

# KODAH RETAINING WALL

### Ordering and Installation:

- Four-unit system on one pallet
- Two-sided, wet cast blocks build freestanding, vertical seat and retaining walls
- Matching corner/end blocks
- Use Rosetta Technical Guide for patterns/installation
- Available by pallet

Colors: Copper Canyon, Fond du Lac, Pacific Grey



Dimensions	Weight Each	Units/Pallet	Pallet Weight
42 x 10.5 x 6" H	200 lbs.	6 (10.5 sq. ft.)	
30 x 10.5 x 6" H	140 lbs.	3 (3.75 sq. ft.)	(21 cg ft \ 2.400 lbc
21 x 10.5 x 6" H	100 lbs.	6 (5.28 sq. ft.)	(21 sq. ft.) 2,400 lbs
12 x 10.5 x 6" H	50 lbs.	3 (1.5 sq. ft.)	
Corner Pallet (21 x 10.5 x 6" H)	100 lbs.	16 (21 sq. ft.)	2,400 lbs.

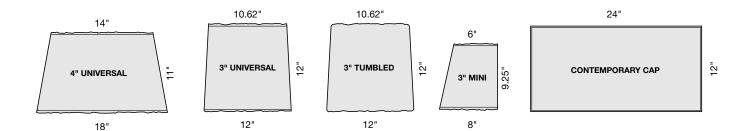
Dimensions shown are nominal.



Rosetta installation and pattern guides: http://tinyurl.com/33wavfz4



# **RETAINING WALL CAPS**



- 4" Universal Cap
- Split face front/back
- Available by layer

**Colors:** Bluestone, Charcoal, Grey, Sandstone, Sandstone Brown, Santa Fe

- 3" Universal Cap
- Split face front/back
- Available by layer

**Colors:** Beechwood, Bluestone, Cascade, Grey, Santa Fe, Onyx

- 3" Tumbled Cap
- Smooth, tumble/aged appearance
- · Available by layer

**Colors:** Beechwood, Bluestone, Cascade, Santa Fe

### Mini-Cap (Cottage Stone)

- Split face front/backAvailable by layer
- **Colors:** Brown, Charcoal, Grey, Sandstone, Sandstone Brown

### **Contemporary Cap**

• Smooth top/sides, beveled edges

**ROCKWOOD** 

· Available by pallet layer

Colors: Buff, Cascade, Onyx

Сар	Dimensions	Face	Weight	Units/Layer	Layers	Units/Pallet	Pallet Weight
4" Universal*	18 W x 11 x 4" H (Front)						
(Split face front/back)	14 W x 11 x 4" H (Back)	1.33 Ln. ft.	54 lbs.	9	5	45 (60 In. ft.)	2,480 lbs
3" Universal & 3" Tumbled	12 x 12 x 3" H (Front)	44 OF!!	OC II-	10	4	40 (AF I., 41)	1,298 lbs.
(Split face front/back)	10.62 x 12 x 3" H (Back)	11.25"	26 lbs.	12	4	48 (45 ln. ft.)	
Mini-Cap**	8 x 9.25 x 3" H (Front)	0.071 (1	15.2 lbs.	500	404 (001 (1)	1 000 !!	
	6 x 9.25 x 3" H (Back)	0.67 Ln. ft.		522	104 (60 ln. ft.)	1,630 lbs.	
Contemporary Cap	24 W x 12 x 2-3/8" H	2 Ln. ft.	50 lbs.	6	8	48 (96 In. ft.)	2,450 lbs

Dimensions shown are nominal.

# **DOT APPROVED RETAINING WALL CAPS**

### Ordering and Installation:

• Order by type

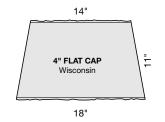
• Iowa, Minnesota and Wisconsin DOT approved


• Manufactured in Thorp, WI

### Ordering and Installation:

• Available by pallet or layer

Colors: Sandstone, Grey





DOT Caps Dimensions	Face Area Weight	Units/Layer	Layers	Units/Pallet	Pallet Weigh	nt
4" Flat Cap (WI)	18/14 x 11 x 4" H	1.33 In. ft.	55 lbs.	9	5	45 (60 ln. ft.) 2,520 lbs.
4" Peaked Cap (MN and IA)	18 W x 12 x 4" H	1.5 In. ft.	70 lbs.	8	4	32 (48 ln. ft.) 2,290 lbs.

<sup>\*</sup>To estimate Universal Cap, divide wall length by 1.33

<sup>\*\*</sup>To estimate Mini Cap, divide wall length by 0.58.

# BARN PLANK STEP

### Ordering and Installation:

- Strong, wet cast concrete, deep splits/detailed grain on 5-sides
- Lifting device recommended
- Available by piece

Colors: Mahogany, Weathered Grey





Style	Dimensions	Weight	Units/Pallet	Pallet Weight
Barn Plank Step	48 x 18 x 5.75" H	450 lbs.	4	1,850 lbs.

Dimensions shown are nominal.

# **CHISELED** STEPS

### Ordering and Installation:

- Strong, wet cast concrete, order by style two styles;
- ONE-SIDED; Chiseled riser, smooth tread
- THREE-SIDED; Chiseled riser and sides, rough tread
- One and three-sided steps CANNOT be used together
- · Lifting device recommended
- Available by piece

Colors: Bluestone, Buff, Indiana Limestone





Style	Dimensions	Weight	Units/Pallet	Pallet Weight
One-sided	48 x 18 x 5.75" H	435 lbs.	4	1,790 lbs.
Three-sided	48 x 18 x 5.75" H	435 lbs.	4	1,790 lbs.

Dimensions shown are nominal.

# **GRAND** STEP

### Ordering and Installation:

- Two looks with one unit; deep bevel front, smooth tread/sides
- Smooth riser on one side
- Straight-split on the other
- Lifting device recommended
- Available by pallet

Colors: Beechwood, Buff, Charcoal, Natural



Dimensions	Area	Weight	Units/Pallet	Pallet Weight
48 x 18 x 6" H	6.0 sq. ft.	409 lbs.	6 (32 sq. ft.)	2,504 lbs.

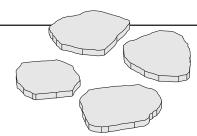
Dimensions shown are nominal.

# **STEPPING STONES**

### Ordering and Installation:

- Strong, wet cast reproductions of handcrafted limestone originals
- Four unique shapes, chiseled edge; 1.75" H, (ave. 3.75 sq. ft. ea.)
- Available by pallet, pallets CANNOT be double stacked

Colors: Bluestone, Indiana Limestone, Buff



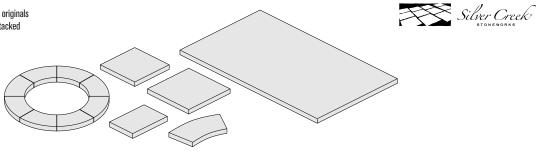
Dimensions	Weight/Set	Sets/Pallet	Pallet Weight
1.75" H, (4 unique shapes)	213 lbs.	5 (75 sq. ft.)	1,115 lbs.

# CHISELED CAPS AND TOPS

• Strong, wet cast reproductions of handcrafted limestone originals

• Available by pallet or piece, pallets CANNOT be double stacked

Colors: Bluestone, Buff, Indiana Limestone



Item	Dimensions	Face Area	Weight	Units/Pallet	Pallet Weight
25" Pillar Cap	25 x 25 x 2.25" H	4.34 sq. ft.	110 lbs.	6 (26.04 sq. ft.)	710 lbs.
30" Pillar Cap	30 x 30 x 2.25" H	6.25 sq. ft.	125 lbs.	6 (37.50 sq. ft.)	800 lbs.
12" Radius Seatwall Cap	18.75 x 12 x 2.25" H	1.56 sq. ft.	39 lbs.	15 (23.40 sq. ft.)	635 lbs.
12" Straight Seatwall Cap, chisled two sides	24 x 12 x 2.25" H	2 sq. ft.	53 lbs.	15 (30 sq. ft.)	845 lbs.
12" Straight Seawall Cap, chisled two sides	24 x 12 x 2.25" H	2 sq. ft.	53 lbs.	15 (30 sq. ft.)	845 lbs.
2-sided Bar Top (Indiana Limestone color only)	36 x 48 x 2.25" H	12 sq. ft.	327 lbs.	1 (12 sq. ft.)	377 lbs.
3-sided Bar Top (Indiana Limestone color only)	36 x 48 x 2.25" H	12 sq. ft.	327 lbs.	1 (12 sq. ft.)	377 lbs.
Fire Ring Cap	10 W x 2.25" H		298 lbs.	8	298 lbs.

# **SUPER-STIK** ADHESIVE

Tube	Item#	Tubes/Case	Pallets
10.5 oz.	1140001	12	108 cases
29 oz.	1140002	12	44 cases

Approximate length of bead by bead diameter:

Tube	1/8" Dia.	1/4" Dia.	3/8" Dia.
10.5 oz.	129 ft.	32 ft.	14 ft.
29 oz.	355 ft.	89 ft.	39 ft.



# **GEO-GRID**

Item	Item#	Roll Size	Weight	Coverage
Strata Dealer Rolls	1178100	4 x 50'		22.22 sq. yd.
Strata 200	SG460	6 x 300'	95 lbs.	200 sq. yd.
Strata 350	SG450	6 x 300'	100 lbs.	200 sq. yd.



# **SNAP-EDGE** PAVER RESTRAINT

Item	Length	Item #	Details	Pallets
Paver Edge Restraint	96"	ESEPR96-672	24/bundle	28 bundles
Low Profile	80"	ESELP80-672	24/bundle	28 bundles

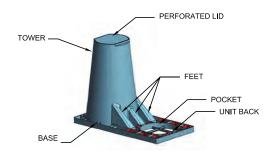


# **SLEEVE-IT**

Sleeve-it is a pre-enginered, wall/fence post anchoring solution.

Item | Item# | Package |





# **BULLNOSE PAVER**

• Smooth surface, full radius front

· Available by layer

Colors: Buff, Brown, Natural, Onyx



Size	Face Area	Weight	Units/Layer	Layers	Units/Pallet	Pallet Weight
12 x 6 x 2-3/8" H	0.50 sq. ft.	13.06 lbs.	48	3	144 (72 sq. ft.)	1,930 lbs.

Dimensions shown are nominal.

# **BULLET** EDGER

• To estimate number of units, divide In. ft. by 0.9375.

• Available by pallet or layer

Colors: Beechwood, Buff, Carmel, Charcoal, Natural



Size	Unit In. ft.	Weight	Units/Layer	Layers	Units/Pallet	Pallet Weight
4 x 12.25 x 4" H	0.9375 In. ft.	14 lbs.	36	5	180 (168.75 ln. ft.)	2,570 lbs.

Dimensions shown are nominal.

# **CLASSIC** EDGER

- Patented T-lock design helps prevent frost heave
- Estimate length, divide lineal ft. by 0.83
- Available by pallet or layer

Colors: Brown, Charcoal, Grey, Red/Black, Sandstone





Size	Unit In. ft.	Weight	Units/Layer	Layers	Units/Pallet	Pallet Weight
4 x 10 x 2.75" H	0.83 ln. ft.	9 lbs.	48	5	240 (200 ln. ft.)	2,223 lbs.

Dimensions shown are nominal.

# TUMBLED GRANITE EDGER

- Smooth sides, split face, tumbled
- Available by pallet

Colors: Bluestone, Santa Fe, Onyx (new)



Size	Weight	Units/Layer	Layers	Units/Pallet	Pallet	Pallet Weight
12 x 4 x 4" H	16 lbs.	32	5	160	160 ln. ft.	2,610 lbs.



www.alliancegator.com

22 Supersand Beige	<b>G2 GATOR MAXX SUPERSAND</b>	ltem Number	Package	Min. Qty.	Pallets
SAND	G2 Supersand Beige	G2SUPERSAND001B	50 lb. Bag	1	56 bags
Mitro Sand Beige	G2 Supersand Grey	G2SUPERSAND002G	50 lb. Bag	1	56 bags
Mitro Sand Beige	CAND				
Hitro Sand Grey		GATORNITRO001	40 lb. Pail	1	48 Pails
Illino Sand Black		GATORNITRO002	40 lb. Pail	1	48 Pails
SATOR DUST BOND (Large joint application)					
BATOR DUST BOND (Large joint application)					
Beige		4	10 151 1 411	•	10 1 4.1.0
GATOROUS	GATOR DUST BOND (Large joint a	oplication)			
Beige   GZGATORMAXX01   50 lb. Bag   1   56 bags	Beige	GATORO01	50 lb. Bag	1	56 bags
Beige   GZGATORMAXXOI   50 lb. Bag	Grey	GATO R002	50 lb. Bag	1	56 bags
Beige   GZGATORMAXXOI   50 lb. Bag	CO CATOD MAYY DOND				
Grey   G2GATORMAXX02   SO Ib. Bag   1   56 bags		G2GATORMAXXO1	50 lh Ran	1	56 hans
	<u> </u>				
Black Diamond   G2GATORMAXXO4   50 lb. Bag					
BASE   Gator Base   GATORBASED1   10/pkg   1 pkg   12 packages   Gator Base   GATORSCREW001   50/pkg   1 pkg   40 cases (20 pkg's ea.)					
Gator Base GATORBASED1 10/pkg 1 pkg 12 packages Gator Base Screws GATORSCREW001 50/pkg 1 pkg 40 cases (20 pkg's ea.)  BINDERS  Rock Bond (Binder Only) GATORROCK02 1 gal. Box (4) 24 boxes /96 gals. Rock Bond (Rinder Only) GATORROCK05 1 pail 1 pail 48 pails/240 gals.  CLEANERS  Efflorescence Cleaner GATORCLEAN03 1 gal. Box (4) 24 boxes /96 gals. Pail 1 pail 48 pails /240 gals. Phybrid Enhancer + Low Gloss GATORSEALD9 1 gal. Box (4) 24 boxes /96 gals. Phybrid Enhancer + Low Gloss GATORSEALD9 1 gal. Box (4) 24 boxes /96 gals. Phybrid Enhancer + High gloss GATORHYBRID03 5 gal. pail 1 pail 48 pails /240 gals. Phybrid Enhancer + High gloss GATORHYBRID03 5 gal. pail Phybrid High gloss GATORHYBRID03 5 gal. pail Phybrid High gloss GATORHYBRID04 1 gal Phybrid High gloss GATORHYBRID04 1 gal Phybrid High gloss GATORHYBRID04 5 gal. pail Phybrid High gloss G	DIACK DIAIIIUIIU	UZUATU KWAXAU4	JU ID. Day	Į į	ou nays
BINDERS	BASE				
BINDERS	Gator Base	GATORBASE01	10/pkg	1 pkg	12 packages
Rock Bond (Binder Only)         GATORROCKO2         1 gal.         Box (4)         24 boxes /96 gals.           Rock Bond Kit (Binder & Rock)         GATORROCKO5         1 pail         1 pail         48 pails/240 gals.           CLEANERS           Efflorescence Cleaner         GATORCLEANO3         1 gal.         Box (4)         24 boxes /96           Efflorescence Cleaner         GATORCLEANO4         5 gal. pail         1 pail         48 pails           Cleaner Shampo0         GATORCLEANO7         1 gal.         Box (4)         24 boxes /96           Cleaner Shampo0         GATORCLEANO8         5 gal. pail         1 pail         48 pails           XP Oil & Grease Remover         GATORCLEANO51         1 qt.         Box (6)         24 boxes /96           Rust Remover         GATORCLEANS1         1 qt.         Box (6)         24 boxes /914           SOLVENT BASED SEALERS           Seal Satin Look         GATORSEALO6         1 gal.         Box (4)         24 boxes /96           Seal Satin Look         GATORSEALO5         5 gal. pail         1 pail         48 pails           Seal Wet Look         GATORSEALO1         5 gal. pail         1 pail         48 pails           Seal Re Sealer         GATORRESEALERO2         1 gal	Gator Base Screws	GATORSCREW001	50/pkg	1 pkg	40 cases (20 pkg's ea.)
Rock Bond (Binder Only)         GATORROCK02         1 gal.         Box (4)         24 boxes /96 gals.           Rock Bond Kit (Binder & Rock)         GATORROCK05         1 pail         1 pail         48 pails/240 gals.           CLEANERS           Efflorescence Cleaner         GATORCLEAN03         1 gal.         Box (4)         24 boxes /96           Efflorescence Cleaner         GATORCLEAN04         5 gal. pail         1 pail         48 pails           Cleaner Shampoo         GATORCLEAN07         1 gal.         Box (4)         24 boxes /96           Cleaner Shampoo         GATORCLEAN08         5 gal. pail         1 pail         48 pails           XP Oil & Grease Remover         GATORCLEAN051         1 qt.         Box (6)         24 boxes /96           SOLVENT BASED SEALERS           SOLVENT BASED SEALERS           Seal Satin Look         GATORSEAL06         1 gal.         Box (4)         24 boxes /96           Seal Satin Look         GATORSEAL06         1 gal.         Box (4)         24 boxes /96           Seal Wet Look         GATORSEAL01         5 gal. pail         1 pail         48 pails           Seal Re Sealer         GATORRESEALER02         1 gal.         Box (4)         24 boxes /96					
Rock Bond Kit (Binder & Rock)   GATORROCKO5   1 pail   1 pail   48 pails/240 gals.		OATORROOVOO	4 1	D (1)	041 (00 1
### CELEANERS  Efflorescence Cleaner					
Efflorescence Cleaner GATORCLEAN03 1 gal. Box (4) 24 boxes /96 Efflorescence Cleaner GATORCLEAN04 5 gal. pail 1 pail 48 pails Cleaner Shampoo GATORCLEAN07 1 gal. Box (4) 24 boxes /96 Cleaner Shampoo GATORCLEAN07 1 gal. Box (4) 24 boxes /96 Cleaner Shampoo GATORCLEAN08 5 gal. pail 1 pail 48 pails XP 0il & Grease Remover GATORCLEAN0212 1 qt. Box (6) 24 boxes /144 Rust Remover GATORCLEAN51 1 qt. Box (6) 24 boxes /144 Rust Remover GATORCLEAN51 1 qt. Box (6) 24 boxes /144 SDLVENT BASED SEALERS  SOLVENT BASED SEALERS  Seal Satin Look GATORSEAL06 1 gal. Box (4) 24 boxes /96 Seal Satin Look GATORSEAL05 5 gal. pail 1 pail 48 pails Seal Wet Look GATORSEAL05 5 gal. pail 1 pail 48 pails Seal Wet Look GATORSEAL01 5 gal. pail 1 pail 48 pails Seal Re Sealer GATORRESEALER02 1 gal. Box (4) 24 boxes /96 Seal Re Sealer GATORRESEALER01 5 gal. pail 1 pail 48 pails Seal Re Sealer GATORRESEALER01 5 gal. pail 1 pail 48 pails Seal Re Sealer GATORRESEALER01 5 gal. pail 1 pail 48 pails Seal Re Sealer GATORRESEALER01 5 gal. pail 1 pail 48 pails Seal Re Sealer GATORRESEALER01 5 gal. pail 1 pail 48 pails Seal Re Sealer GATORRESEALER01 5 gal. pail 1 pail 48 pails Seal Natural Look GATORSEAL04 1 gal. Box (4) 24 boxes /96 gals. Hybrid Enhancer + Low Gloss GATORHYBRID40 1 gal. Box (4) 24 boxes /96 gals. Hybrid Enhancer + Low Gloss GATORHYBRID45 5 gal. pail 1 pail 48 pails/240 gals. Seal Natural Stone Enhancer Zero Gloss GATORHYBRID45 5 gal. pail 1 pail 48 pails/240 gals. Hybrid Enhancer + High gloss GATORHYBRID45 5 gal. pail 1 pail 48 pails/240 gals. Seal Natural Stone Enhancer Zero Gloss GATORHYBRID45 5 gal. pail 1 pail 48 pails/240 gals. Seal Natural Stone Enhancer F High gloss GATORHYBRID05 5 gal. pail 1 pail 49	Rock Bond Kit (Binder & Rock)	GATORROCK05	1 pail	1 pail	48 pails/240 gals.
Efflorescence Cleaner GATORCLEAN03 1 gal. Box (4) 24 boxes /96 Efflorescence Cleaner GATORCLEAN04 5 gal. pail 1 pail 48 pails Cleaner Shampoo GATORCLEAN07 1 gal. Box (4) 24 boxes /96 Cleaner Shampoo GATORCLEAN07 1 gal. Box (4) 24 boxes /96 Cleaner Shampoo GATORCLEAN08 5 gal. pail 1 pail 48 pails XP 0il & Grease Remover GATORCLEAN0212 1 qt. Box (6) 24 boxes /144 Rust Remover GATORCLEAN51 1 qt. Box (6) 24 boxes /144 SDLVENT BASED SEALERS  SOLVENT BASED SEALERS  Seal Satin Look GATORSEAL06 1 gal. Box (4) 24 boxes /96 Seal Satin Look GATORSEAL05 5 gal. pail 1 pail 48 pails Seal Wet Look GATORSEAL05 5 gal. pail 1 pail 48 pails Seal Wet Look GATORSEAL01 5 gal. pail 1 pail 48 pails Seal Re Sealer GATORRESEALER02 1 gal. Box (4) 24 boxes /96 Seal Re Sealer GATORRESEALER01 5 gal. pail 1 pail 48 pails Seal Re Sealer GATORRESEALER01 5 gal. pail 1 pail 48 pails Seal Re Sealer GATORRESEALER01 5 gal. pail 1 pail 48 pails Seal Re Sealer GATORRESEALER01 5 gal. pail 1 pail 48 pails Seal Re Sealer GATORRESEALER01 5 gal. pail 1 pail 48 pails Seal Re Sealer GATORRESEALER01 5 gal. pail 1 pail 48 pails Seal Re Sealer GATORRESEALER01 5 gal. pail 1 pail 48 pails Seal Re Sealer GATORRESEALER01 5 gal. pail 1 pail 48 pails Seal Re Sealer GATORRESEALER01 5 gal. pail 1 pail 48 pails Seal Re Sealer GATORRESEALER01 5 gal. pail 1 pail 48 pails Seal Re Sealer GATORRESEALER01 5 gal. pail 1 pail 48 pails/240 gals. Hybrid Enhancer + Low Gloss GATORHYBRID01 1 gal. Box (4) 24 boxes /96 gals. Hybrid Enhancer - Low Gloss GATORHYBRID01 5 gal. pail 1 pail 48 pails/240 gals. Seal Natural Stone Enhancer Zero Gloss GATORHYBRID04 1 gal. Box (4) 24 boxes /96 gals. Hybrid Enhancer - High gloss GATORHYBRID03 5 gal. pail Hybrid Enhancer - High gloss GATORHYBRID03 5 gal. pail Hybrid High gloss GATORHYBRID05 5 gal. pail Hybrid High gloss GATORHYBRID05 5 gal. pail Hybrid High gloss GATORHYBRID05 5 gal. pail	CLEANERS				
Cleaner Shampoo   GATORCLEANO7   1 gal.   Box (4)   24 boxes /96		GATORCLEAN03	1 gal.	Box (4)	24 boxes /96
Cleaner Shampoo   GATORCLEANO8   5 gal. pail   1 pail   48 pails	Efflorescence Cleaner	GATORCLEAN04	5 gal. pail	1 pail	48 pails
XP Oil & Grease Remover   GATORCLEAN0212   1 qt.   Box (6)   24 boxes /144	Cleaner Shampoo	GATORCLEAN07	1 gal.	Box (4)	24 boxes /96
Rust Remover GATORCLEAN51 1 qt. Box (6) 24 boxes /144  SOLVENT BASED SEALERS  Seal Satin Look GATORSEAL06 1 gal. Box (4) 24 boxes /96 Seal Satin Look GATORSEAL05 5 gal. pail 1 pail 48 pails Seal Wet Look GATORSEAL02 1 gal. Box (4) 24 boxes /96 Seal Wet Look GATORSEAL01 5 gal. pail 1 pail 48 pails Seal Re Look GATORSEAL01 5 gal. pail 1 pail 48 pails Seal Re Sealer GATORRESEALER02 1 gal. Box (4) 24 boxes /96 Seal Re Sealer GATORRESEALER01 5 gal. pail 1 pail 48 pails  WATER BASED SEALERS  WATER BASED SEALERS  WATER BASED SEALERS  Seal Natural Look GATORSEAL04 1 gal. Box (4) 24 boxes /96 gals. Hybrid Enhancer + Low Gloss GATORHYBRID40 1 gal. Box (4) 24 boxes /96 gals. Hybrid Enhancer + Low Gloss GATORHYBRID41 5 gal. pail 1 pail 48 pails/240 gals. Seal Natural Stone Enhancer Zero Gloss GATORSEAL50 1 gal. Box (4) 24 boxes /96 gals. Hybrid Enhancer + High gloss GATORHYBRID44 1 gal Hybrid Enhancer + High gloss GATORHYBRID44 1 gal Hybrid Low Gloss GATORHYBRID03 5 gal. pail Hybrid Low Gloss GATORHYBRID03 5 gal. pail Hybrid High gloss GATORHYBRID05 5 gal. pail	Cleaner Shampoo	GATORCLEAN08	5 gal. pail	1 pail	48 pails
SOLVENT BASED SEALERS  Seal Satin Look GATORSEALO6 1 gal. Box (4) 24 boxes /96  Seal Satin Look GATORSEALO5 5 gal. pail 1 pail 48 pails  Seal Wet Look GATORSEALO2 1 gal. Box (4) 24 boxes /96  Seal Wet Look GATORSEALO1 5 gal. pail 1 pail 48 pails  Seal Re Sealer GATORREALO1 5 gal. pail 1 pail 48 pails  Seal Re Sealer GATORRESEALERO2 1 gal. Box (4) 24 boxes /96  Seal Re Sealer GATORRESEALERO1 5 gal. pail 1 pail 48 pails  WATER BASED SEALERS  Seal Natural Look GATORSEALO4 1 gal. Box (4) 24 boxes /96 gals. Hybrid Enhancer + Low Gloss GATORHYBRID40 1 gal. Box (4) 24 boxes /96 gals. Hybrid Enhancer + Low Gloss GATORHYBRID41 5 gal. pail 1 pail 48 pails/240 gals. Seal Natural Stone Enhancer Zero Gloss GATORHYBRID45 5 gal. pail 1 pail 48 pails/240 gals. Hybrid Enhancer + High gloss GATORHYBRID45 5 gal. pail 1 gal Hybrid Enhancer + High gloss GATORHYBRID44 1 gal  Hybrid Enhancer + High gloss GATORHYBRID03 5 gal. pail Hybrid Low Gloss GATORHYBRID03 5 gal. pail 1 gal Hybrid High gloss GATORHYBRID05 5 gal. pail Hybrid High gloss GATORHYBRID04 1 1 gal  Natural Look GATORSEALO3 5 gal. pail	XP Oil & Grease Remover	GATORCLEAN0212	1 qt.	Box (6)	24 boxes /144
Seal Satin Look GATORSEALO6 1 gal. Box (4) 24 boxes /96 Seal Satin Look GATORSEALO5 5 gal. pail 1 pail 48 pails Seal Wet Look GATORSEALO2 1 gal. Box (4) 24 boxes /96 Seal Wet Look GATORSEALO1 5 gal. pail 1 pail 48 pails Seal Re Sealer GATORRESEALERO2 1 gal. Box (4) 24 boxes /96 Seal Re Sealer GATORRESEALERO2 1 gal. Box (4) 24 boxes /96 Seal Re Sealer GATORRESEALERO1 5 gal. pail 1 pail 48 pails  WATER BASED SEALERS  Seal Natural Look GATORSEALO4 1 gal. Box (4) 24 boxes /96 gals. Hybrid Enhancer + Low Gloss GATORHYBRID40 1 gal. Box (4) 24 boxes /96 gals. Hybrid Enhancer + Low Gloss GATORHYBRID41 5 gal. pail 1 pail 48 pails/240 gals. Seal Natural Stone Enhancer Zero Gloss GATORSEAL50 1 gal. Box (4) 24 boxes /96 gals. Hybrid Enhancer + High gloss GATORHYBRID45 5 gal. pail Hybrid Enhancer + High gloss GATORHYBRID44 1 gal Hybrid Low Gloss GATORHYBRID03 5 gal. pail Hybrid Low Gloss GATORHYBRID03 5 gal. pail Hybrid High gloss GATORHYBRID05 5 gal. pail Hybrid High gloss GATORHYBRID05 5 gal. pail Hybrid High gloss GATORHYBRID04 1 gal Natural Look GATORSEALO3 5 gal. pail	Rust Remover	GATORCLEAN51	1 qt.	Box (6)	24 boxes /144
Seal Satin Look GATORSEALO6 1 gal. Box (4) 24 boxes /96 Seal Satin Look GATORSEALO5 5 gal. pail 1 pail 48 pails Seal Wet Look GATORSEALO2 1 gal. Box (4) 24 boxes /96 Seal Wet Look GATORSEALO1 5 gal. pail 1 pail 48 pails Seal Re Sealer GATORRESEALERO2 1 gal. Box (4) 24 boxes /96 Seal Re Sealer GATORRESEALERO2 1 gal. Box (4) 24 boxes /96 Seal Re Sealer GATORRESEALERO1 5 gal. pail 1 pail 48 pails  WATER BASED SEALERS  Seal Natural Look GATORSEALO4 1 gal. Box (4) 24 boxes /96 gals. Hybrid Enhancer + Low Gloss GATORYBRID40 1 gal. Box (4) 24 boxes /96 gals. Hybrid Enhancer + Low Gloss GATORYBRID41 5 gal. pail 1 pail 48 pails/240 gals. Seal Natural Stone Enhancer Zero Gloss GATORYBRID41 5 gal. pail 1 pail 48 pails/240 gals. Seal Natural Stone Enhancer + High gloss GATORYBRID44 1 gal Hybrid Enhancer + High gloss GATORHYBRID44 1 gal Hybrid Enhancer + High gloss GATORHYBRID03 5 gal. pail Hybrid Low Gloss GATORHYBRID03 5 gal. pail Hybrid High gloss GATORHYBRID021 1 Gal Hybrid High gloss GATORHYBRID05 5 gal. pail Hybrid High gloss GATORSEALO3 5 gal. pail Natural Look GATORSEALO3 5 gal. pail	COLVENT DACED CEALEDS				
Seal Satin Look GATORSEALOS 5 gal. pail 1 pail 48 pails Seal Wet Look GATORSEALO2 1 gal. Box (4) 24 boxes /96 Seal Wet Look GATORSEALO1 5 gal. pail 1 pail 48 pails Seal Re Sealer GATORRESEALERO2 1 gal. Box (4) 24 boxes /96 Seal Re Sealer GATORRESEALERO2 1 gal. Box (4) 24 boxes /96 Seal Re Sealer GATORRESEALERO1 5 gal. pail 1 pail 48 pails  WATER BASED SEALERS  Seal Natural Look GATORSEALO4 1 gal. Box (4) 24 boxes /96 gals. Hybrid Enhancer + Low Gloss GATORHYBRID40 1 gal. Box (4) 24 boxes /96 gals. Hybrid Enhancer + Low Gloss GATORHYBRID41 5 gal. pail 1 pail 48 pails/240 gals. Seal Natural Stone Enhancer Zero Gloss GATORSEAL50 1 gal. Box (4) 24 boxes /96 gals. Hybrid Enhancer + High gloss GATORHYBRID45 5 gal. pail Hybrid Enhancer + High gloss GATORHYBRID44 1 gal Hybrid Low Gloss GATORHYBRID03 5 gal. pail Hybrid Low Gloss GATORHYBRID03 5 gal. pail Hybrid Low Gloss GATORHYBRID05 5 gal. pail Hybrid High gloss GATORHYBRID05 1 gal Hybrid High gloss GATORHYBRID05 5 gal. pail Hybrid High gloss GATORHYBRID04 1 gal Natural Look GATORSEALO3 5 gal. pail		CATODSEALOS	1 gal	Pov (/l)	24 hoves /06
Seal Wet Look GATORSEALO2 1 gal. Box (4) 24 boxes /96 Seal Wet Look GATORSEALO1 5 gal. pail 1 pail 48 pails Seal Re Sealer GATORRESEALERO2 1 gal. Box (4) 24 boxes /96 Seal Re Sealer GATORRESEALERO1 5 gal. pail 1 pail 48 pails  WATER BASED SEALERS  Seal Natural Look GATORSEALO4 1 gal. Box (4) 24 boxes /96 gals. Hybrid Enhancer + Low Gloss GATORHYBRID40 1 gal. Box (4) 24 boxes /96 gals. Hybrid Enhancer + Low Gloss GATORHYBRID41 5 gal. pail 1 pail 48 pails/240 gals. Seal Natural Stone Enhancer Zero Gloss GATORHYBRID45 5 gal. pail Hybrid Enhancer + High gloss GATORHYBRID45 5 gal. pail Hybrid Enhancer + High gloss GATORHYBRID44 1 gal Hybrid Low Gloss GATORHYBRID03 5 gal. pail Hybrid Low Gloss GATORHYBRID03 5 gal. pail Hybrid Low Gloss GATORHYBRID05 5 gal. pail Hybrid High gloss GATORHYBRID05 5 gal. pail Hybrid High gloss GATORHYBRID04 1 gal Natural Look GATORSEALO3 5 gal. pail					
Seal Wet Look GATORSEALO1 5 gal. pail 1 pail 48 pails Seal Re Sealer GATORRESEALERO2 1 gal. Box (4) 24 boxes /96 Seal Re Sealer GATORRESEALERO1 5 gal. pail 1 pail 48 pails  WATER BASED SEALERS  Seal Natural Look GATORSEALO4 1 gal. Box (4) 24 boxes /96 gals. Hybrid Enhancer + Low Gloss GATORYBRID40 1 gal. Box (4) 24 boxes /96 gals. Hybrid Enhancer + Low Gloss GATORHYBRID41 5 gal. pail 1 pail 48 pails/240 gals. Seal Natural Stone Enhancer Zero Gloss GATORHYBRID45 5 gal. pail Hybrid Enhancer + High gloss GATORHYBRID45 5 gal. pail Hybrid Enhancer + High gloss GATORHYBRID44 1 gal Hybrid Low Gloss GATORHYBRID03 5 gal. pail Hybrid Low Gloss GATORHYBRID021 1 Gal Hybrid High gloss GATORHYBRID05 5 gal. pail Hybrid High gloss GATORHYBRID05 5 gal. pail Hybrid High gloss GATORHYBRID04 1 gal Natural Look GATORSEALO3 5 gal. pail				· · · · · · · · · · · · · · · · · · ·	· · · · · · · · · · · · · · · · · · ·
Seal Re Sealer GATORRESEALERO2 1 gal. Box (4) 24 boxes /96 Seal Re Sealer GATORRESEALERO1 5 gal. pail 1 pail 48 pails  WATER BASED SEALERS  Seal Natural Look GATORSEALO4 1 gal. Box (4) 24 boxes /96 gals.  Hybrid Enhancer + Low Gloss GATORHYBRID40 1 gal. Box (4) 24 boxes /96 gals.  Hybrid Enhancer + Low Gloss GATORHYBRID41 5 gal. pail 1 pail 48 pails/240 gals.  Seal Natural Stone Enhancer Zero Gloss GATORHYBRID45 1 gal. Box (4) 24 boxes /96 gals.  Hybrid Enhancer + High gloss GATORHYBRID45 5 gal. pail  Hybrid Enhancer + High gloss GATORHYBRID44 1 gal  Hybrid Low Gloss GATORHYBRID03 5 gal. pail  Hybrid Low Gloss GATORHYBRID021 1 Gal  Hybrid High gloss GATORHYBRID05 5 gal. pail  Hybrid High gloss GATORHYBRID05 5 gal. pail  Hybrid High gloss GATORHYBRID05 5 gal. pail  Natural Look GATORSEALO3 5 gal. pail					
Seal Re Sealer       GATORRESEALER01       5 gal. pail       1 pail       48 pails         WATER BASED SEALERS         Seal Natural Look       GATORSEALO4       1 gal.       Box (4)       24 boxes /96 gals.         Hybrid Enhancer + Low Gloss       GATORHYBRID40       1 gal.       Box (4)       24 boxes /96 gals.         Hybrid Enhancer + Low Gloss       GATORHYBRID41       5 gal. pail       1 pail       48 pails/240 gals.         Seal Natural Stone Enhancer Zero Gloss       GATORSEAL50       1 gal.       Box (4)       24 boxes /96 gals.         Hybrid Enhancer + High gloss       GATORHYBRID45       5 gal. pail         Hybrid Enhancer + High gloss       GATORHYBRID04       1 gal         Hybrid Low Gloss       GATORHYBRID03       5 gal. pail         Hybrid High gloss       GATORHYBRID05       5 gal. pail         Hybrid High gloss       GATORHYBRID04       1 gal         Natural Look       GATORSEAL03       5 gal. pail				•	· · · · · · · · · · · · · · · · · · ·
WATER BASED SEALERS  Seal Natural Look GATORSEALO4 1 gal. Box (4) 24 boxes /96 gals.  Hybrid Enhancer + Low Gloss GATORHYBRID40 1 gal. Box (4) 24 boxes /96 gals.  Hybrid Enhancer + Low Gloss GATORHYBRID41 5 gal. pail 1 pail 48 pails/240 gals.  Seal Natural Stone Enhancer Zero Gloss GATORSEAL50 1 gal. Box (4) 24 boxes /96 gals.  Hybrid Enhancer + High gloss GATORHYBRID45 5 gal. pail  Hybrid Enhancer + High gloss GATORHYBRID44 1 gal  Hybrid Low Gloss GATORHYBRID03 5 gal. pail  Hybrid Low Gloss GATORHYBRID021 1 Gal  Hybrid High gloss GATORHYBRID05 5 gal. pail  Hybrid High gloss GATORHYBRID04 1 gal  Natural Look GATORSEALO3 5 gal. pail					
Seal Natural Look GATORSEALO4 1 gal. Box (4) 24 boxes /96 gals.  Hybrid Enhancer + Low Gloss GATORHYBRID40 1 gal. Box (4) 24 boxes /96 gals.  Hybrid Enhancer + Low Gloss GATORHYBRID41 5 gal. pail 1 pail 48 pails/240 gals.  Seal Natural Stone Enhancer Zero Gloss GATORSEAL50 1 gal. Box (4) 24 boxes /96 gals.  Hybrid Enhancer + High gloss GATORHYBRID45 5 gal. pail  Hybrid Enhancer + High gloss GATORHYBRID44 1 gal  Hybrid Low Gloss GATORHYBRID03 5 gal. pail  Hybrid Low Gloss GATORHYBRID021 1 Gal  Hybrid High gloss GATORHYBRID05 5 gal. pail  Hybrid High gloss GATORHYBRID04 1 gal  Natural Look GATORSEALO3 5 gal. pail	Seal Re Sealel	GATURRESEALERUT	o yai. paii	і рап	40 pails
Hybrid Enhancer + Low Gloss GATORHYBRID40 1 gal. Box (4) 24 boxes /96 gals.  Hybrid Enhancer + Low Gloss GATORHYBRID41 5 gal. pail 1 pail 48 pails/240 gals.  Seal Natural Stone Enhancer Zero Gloss GATORHYBRID45 1 gal. Box (4) 24 boxes /96 gals.  Hybrid Enhancer + High gloss GATORHYBRID45 5 gal. pail  Hybrid Enhancer + High gloss GATORHYBRID44 1 gal  Hybrid Low Gloss GATORHYBRID03 5 gal. pail  Hybrid Low Gloss GATORHYBRID021 1 Gal  Hybrid High gloss GATORHYBRID05 5 gal. pail  Hybrid High gloss GATORHYBRID05 1 gal.  Natural Look GATORSEAL03 5 gal. pail	WATER BASED SEALERS				
Hybrid Enhancer + Low Gloss GATORHYBRID41 5 gal. pail 1 pail 48 pails/240 gals.  Seal Natural Stone Enhancer Zero Gloss GATORSEAL50 1 gal. Box (4) 24 boxes /96 gals.  Hybrid Enhancer + High gloss GATORHYBRID45 5 gal. pail  Hybrid Enhancer + High gloss GATORHYBRID44 1 gal  Hybrid Low Gloss GATORHYBRID03 5 gal. pail  Hybrid Low Gloss GATORHYBRID021 1 Gal  Hybrid High gloss GATORHYBRID05 5 gal. pail  Hybrid High gloss GATORHYBRID04 1 gal  Natural Look GATORSEAL03 5 gal. pail	Seal Natural Look	GATORSEAL04	1 gal.	Box (4)	24 boxes /96 gals.
Seal Natural Stone Enhancer Zero Gloss GATORSEAL50 1 gal. Box (4) 24 boxes /96 gals.  Hybrid Enhancer + High gloss GATORHYBRID45 5 gal. pail  Hybrid Enhancer + High gloss GATORHYBRID44 1 gal  Hybrid Low Gloss GATORHYBRID03 5 gal. pail  Hybrid Low Gloss GATORHYBRID021 1 Gal  Hybrid High gloss GATORHYBRID05 5 gal. pail  Hybrid High gloss GATORHYBRID04 1 gal  Natural Look GATORSEAL03 5 gal. pail	Hybrid Enhancer + Low Gloss	GATORHYBRID40	1 gal.	Box (4)	24 boxes /96 gals.
Hybrid Enhancer + High gloss GATORHYBRID45 5 gal. pail Hybrid Enhancer + High gloss GATORHYBRID44 1 gal Hybrid Low Gloss GATORHYBRID03 5 gal. pail Hybrid Low Gloss GATORHYBRID021 1 Gal Hybrid High gloss GATORHYBRID05 5 gal. pail Hybrid High gloss GATORHYBRID04 1 gal Natural Look GATORSEALO3 5 gal. pail	Hybrid Enhancer + Low Gloss	GATORHYBRID41	5 gal. pail	1 pail	48 pails/240 gals.
Hybrid Enhancer + High gloss GATORHYBRID44 1 gal Hybrid Low Gloss GATORHYBRID03 5 gal. pail Hybrid Low Gloss GATORHYBRID021 1 Gal Hybrid High gloss GATORHYBRID05 5 gal. pail Hybrid High gloss GATORHYBRID04 1 gal Natural Look GATORSEAL03 5 gal. pail	Seal Natural Stone Enhancer Zero Gloss	GATORSEAL50	1 gal.	Box (4)	24 boxes /96 gals.
Hybrid Low Gloss GATORHYBRIDO3 5 gal. pail Hybrid Low Gloss GATORHYBRIDO21 1 Gal Hybrid High gloss GATORHYBRIDO5 5 gal. pail Hybrid High gloss GATORHYBRIDO4 1 gal Natural Look GATORSEALO3 5 gal. pail	Hybrid Enhancer + High gloss	GATORHYBRID45	5 gal. pail		
Hybrid Low Gloss GATORHYBRIDO21 1 Gal Hybrid High gloss GATORHYBRIDO5 5 gal. pail Hybrid High gloss GATORHYBRIDO4 1 gal Natural Look GATORSEALO3 5 gal. pail	Hybrid Enhancer + High gloss	GATORHYBRID44	1 gal		
Hybrid High gloss GATORHYBRIDO5 5 gal. pail Hybrid High gloss GATORHYBRIDO4 1 gal Natural Look GATORSEALO3 5 gal. pail	Hybrid Low Gloss	GATORHYBRIDO3	5 gal. pail		
Hybrid High gloss GATORHYBRID04 1 gal Natural Look GATORSEALO3 5 gal. pail	Hybrid Low Gloss	GATORHYBRIDO21	1 Gal		
Natural Look GATORSEALO3 5 gal. pail	Hybrid High gloss	GATORHYBRIDO5	5 gal. pail		
<del>*</del> ·	Hybrid High gloss	GATORHYBRID04	1 gal		
<u> </u>	Natural Look	GATORSEAL03			
	Natural Stone	GATORSEAL51			

# **CALL FOR PALLET WEIGHTS.**

NAILS	Item Number	Package	Min. Qty.	Pallets
Nails Common 10 (180/box)	NAIL COM 10	50 lbs. box	1 box	48 boxes
Nails Common 12 (130/box)	NAIL COM 12	50 lbs. box	1 box	48 boxes
Nails Spiral 10 (250/box)	NAIL SPIR 10	50 lbs. box	1 box	48 boxes
Nails Spiral 12 (210/box)	NAIL SPIR 12	50 lbs. box	1 box	48 boxes
ADHESIVES (Low VOC-black)				
Block Bond XP Polyurethane (12 Tubes)	GBBXP 10.3	10.3 oz.	1 case	90/pallet
Block Bond XP Polyurethane (12 Tubes)	GBBXP28	28 oz.	1 case	60/pallet
EDGING				
Gator Edge Rigid	GATOREDGE001	8' length,	24/bundle	672/pallet
Gator Edge Flex	GATORFLEX001	8' length	24/bundle	672/pallet
Gator Edge Mini-Pro	GATOREDGE003	8' length	24/bundle	384/pallet
Gator Tile Edge	GATOREDGE007	8' length	24/bundle	384/pallet
Gator Extreme Edge	GATORXTEME01	50 lb. Bag		
CHIPS				
Aqua Rock for Permeable Pavers (Granite G	rey) GATORAQUA01	50 lbs. bag	1 bag	56 bags



### **G2 GATOR MAXX**

- For use in patio, walkway, pool deck and terrace applications
- For use in driveway and motor court applications
- For use in steep slope, street and commercial applications
- Use with concrete pavers, clay pavers and wet cast pavers
- One watering
- 15-minutes rain safe
- Haze free

### **GATOR BASE**

- Acts like a big snowshoe and actually replaces 6" of crushed aggregate base
- Will outperform an aggregate base in freeze/thaw cycles
- Easy to work with... all types of weather, walk on it, slide pavers into place, etc.
- · Saves labor, speeds up installation considerably
- Gator Base Screws secure Gator Base's outside perimeter, creating strong lateral support.
- Pedestrian use only

### **XTREME EDGE**

- Great for use in open-graded base applications
- Great for use on flagstone paving applications
- Poly-modified concrete provides flexibility
- · Smaller fractured aggregates provide workability
- 3-D matrix fibers expand during mixing and provide durability
- A 50 lb. bag mixes easily and quickly with only a half-gallon of water

### **NITRO SAND**

- Can be applied in wet or dry weather
- Must be applied on wet paving
- · Great for open-graded base applications
- Permeable upon installation
- Cures solid within 18 hours
- Leftover sand can be stored for future use

### **GATOR EDGE**

- Use Gator Edge rigid or flexible (1-1/2" profile) in typical paving applications
- Use Gator Edge Mini (1" profile) with natural stone of all types
- Use Gator Tile Edge (5/8" profile) with porcelain tile
- All 3 profiles can be used with Gator Screws for a secure connection on Gator Base









Necessories is a collection of affordable, readyto-assemble outdoor fireplaces, island bars and grills, kitchens, tables, waterfalls, fire rings, seatwalls and pillars kits.

### AFFORDABLE LUXURY

Necessories kits are both beautiful and functional, turning backyards into attractive and enjoyable outdoor living spaces. Also, Necessories come ready-to-assemble with everything needed to build, making them easier to install and more affordable than typical masonry structures.

### **EASY TO BUILD**

Each Necessories Outdoor Living Kit comes complete with everything you need to build, including precut block sized to fit, reinforcements, adhesive, and easy-to-read, step-by-step instructions. Most kits can be built by two people in an afternoon, or less.

### **EXPAND ANYTIME**

You can build your project all at once or add new features over time. Because of Necessories' modularity, expanding your outdoor living space is easy to do whenever you are ready.

### **EARTHY COLORS**

Necessories kits feature Rockwood Retaining Walls' multi-piece, tumbled Lakeland and Riverland wall systems in: Beechwood, Bluestone, Cascade, Santa Fe.

### Convenient standard features

- Easy-to-read, step-by-step instructions
- Rockwood's multi-piece tumbled Lakeland block
- Premium stainless steel grills and components
- Concrete precut and reinforcements sized to fit
- VOC compliant adhesive and gloves
- Mantels, tops and caps are cast from Indiana limestone originals

# KITS CAN BE ORDERED WITH OR <u>WITHOUT</u> TOPS. KITS CANNOT BE RETURNED!

No cutting, no puessing, no housies - no proteins "

Lecessories"

kits for outdoor living

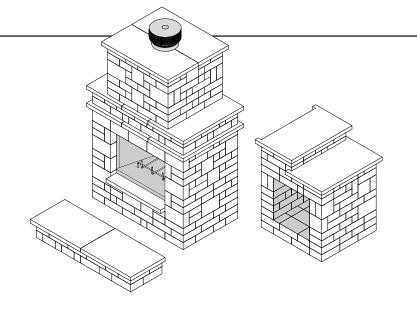
ROCKWOOD RETAINING WALLS A better way:

# **GRAND FIREPLACE KITS**

### Features:

- Includes Majestic Products Villawood 36" stainless steel wood-burning insert, log rack and spark curtain. Adaptable for natural or LP gas.
- 4' stainless stovepipe chimney
- Spark suppressor cap
- Optional Gas burner log set
- Optional Grand Wood Box Kit available left or right side
- Optional Grand Hearth Kit

**Colors:** Beechwood, Bluestone, Cascade, Santa Fe **Cap/top Colors:** Indiana Limestone, Bluestone



Kit	Dimensions	Pallets - Weight	Build Time
Fireplace (Interior: 33 W x 16 D x 19" H)	60 x 36 x 102" H	5 (9,677 lbs.)	8 hrs.
Hearth	60 x 20 x 10" H	1 (709 lbs.)	3 hrs.
Woodbox (Interior 24 W x 28 D x 24" H)	40 x 36 x 50" H	2 (4,061 lbs.)	1 hr.

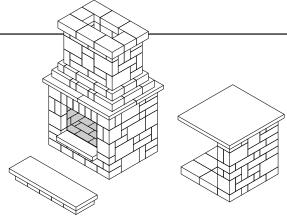
Build time assumes two people with limited skills and base work is complete prior to construction. Kits cannot be returned.

## **COLONIAL FIREPLACE KITS**

#### Features:

- 2.25" fire brick protects block
- Optional Woodbox Kit available left or right side, optional Hearth Kit
- Gas Burning Option\*
- NG or LP conversion kit, all connections and instructions
- 2 burner, 52,000/49,000 max Btu's
- 18" iron log rack, Arizona Weathered Oak ceramic log set

**Colors:** Beechwood, Bluestone, Cascade, Santa Fe **Cap/top Colors:** Indiana Limestone



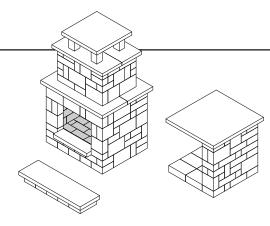
Kit	Dimensions	Pallets - Weight	Build Time
Fireplace (Interior: 29 W x 18.5 D x 26.5" H)	40 x 32 x 70" H	2 (4,360 lbs.)	3 hrs.
Hearth	40 x 12 x 6" H	1 (295 lbs.)	0.5 hr.
Woodbox (Interior: 24 W x 24 D x 28" H)	32 x 32 x 34" H	1 (1,665 lbs.)	1 hrs

## **COMPACT FIREPLACE KITS**

#### Features:

- 2.25" fire brick protects block
- Optional Woodbox Kit available left or right side, optional Hearth Kit
- Gas Burning Option\*
- NG or LP conversion kit, all connections and instructions
- 2 burner, 52,000/49,000 max Btu's
- 18" iron log rack, Arizona Weathered Oak ceramic log set

**Colors:** Beechwood, Bluestone, Cascade, Santa Fe **Cap/top Colors:** Indiana Limestone



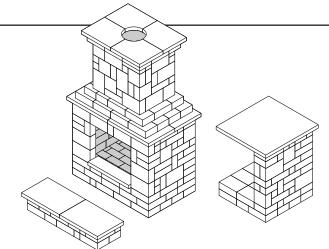
Kit	Dimensions	Pallets - Weight	Build Time
Fireplace (Interior: 29 W x 18.5 D x 26.5" H)	40 x 32 x 70" H	2 (3,735 lbs.)	3 hrs.
Hearth	40 x 12 x 6" H	1 (295 lbs.)	0.5 hr.
Woodbox (Interior: 24 W x 24 D x 28" H)	32 x 32 x 34" H	1 (1,665 lbs.)	1 hrs.

## **VICTORIAN FIREPLACE KITS**

#### Features:

- 2.25" fire brick protects block
- Optional Woodbox Kit available left or right side, optional Hearth Kit
- Gas Burning Option\*
- NG or LP conversion kit, all connections and instructions
- 2 burner, 52,000/49,000 max Btu's
- 18" iron log rack, Arizona Weathered Oak ceramic log set

**Colors:** Beechwood, Bluestone, Cascade, Santa Fe **Cap/top Colors:** Indiana Limestone



Kit	Dimensions	Pallets - Weight	Build Time
Fireplace (Interior: 31 W x 17.5 D x 29.5" H)	52 x 32 x 89" H	5 (6,610 lbs.)	8 hrs.
Hearth	52 x 18 x 10" H	1 (580 lbs.)	1 hr.
Woodbox (Interior: 24 W x 24 D x 32" H)	32 x 32 x 42" H	2 (2,190 lbs.)	3 hrs.

## FIRE RING KITS

#### **GRAND FIRE RING KIT:**

- One-piece, heavy gauge, 48" D x 12" H Solid steel insert protects block (30.5" interior dia. x 8" H, 1.5" flang)
- Optional Fire Ring Block Layer add layers to increase height
- Optional Fire Ring Cap chiseled edge, eight-piece, in three colors, 2.25" H
- Optional Swivel Cooking Grate removable, heavy steel construction, ADA compliant
- Optional E-Z Access Spark Screen keep ash/sparks inside and debris out, hinged for easy access
- Optional Cover heavy galvanized steel with or without cooking grate slot

Colors: Beechwood, Bluestone, Cascade, Santa Fe

#### GRAND GAS FIRE RING KIT:

- Push-button electronic ignition
- 65,000 max Btu/hr, natural gas or LP
- Thermo-couple auto shut-off safety feature
- #304 stainless steel construction
- · All connections and fittings preassembled
- 50 lbs. lava rock
- Optional Fire Ring Cap chiseled edge, eight-piece, in three colors, 2.25" H
- Optional Arizona Weathered Oak Log Set

Colors: Beechwood, Bluestone, Cascade, Santa Fe



#### VICTORIAN FIRE PIT KIT:

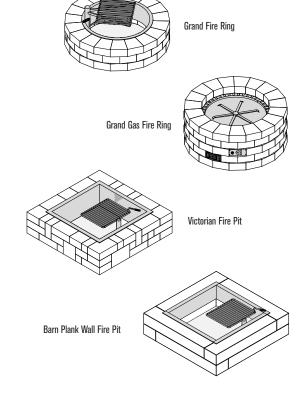
- Four-piece, heavy gauge, solid steel insert protects block
- Optional Swivel Cooking Grate

Colors: Beechwood, Bluestone, Cascade, Santa Fe



- Four-piece, heavy gauge, solid steel insert protects block
- Optional Swivel Cooking Grate

Colors: Mahogany, Weathered Grey



Fire Ring/Pit	Dimensions	Pallets - Weight	<b>Build Time</b>	Details
Grand (block only)	48 x 12" H	1 (1,019 lbs.)	0.5 hr.	Without steel insert
Grand Fire Ring	48 x 12" H	1 (1,057 lbs.)	0.5 hr.	With steel insert
Grand Fire Ring	48 x 12" H	1 (1,085 lbs.)	0.5 hr.	With insert and swivel cooking grate
Grand (one layer)	48 x 4" H	1 (346 lbs.)	-	19 Lakeland Fire Ring Block
Victorian Fire Pit (block only)	48" W x 12" H	1 (1,285 lbs.)	0.5 hr.	Without steel insert
Victorian Fire Pit	48" W x 12" H	1 (1,310 lbs.)	0.5 hr.	With insert and swivel Cooking Grate
Grand Gas Fire Ring	48 x 20" H	1 (1,710 lbs.)	0.5 hr.	Natural Gas
Barn Plank Wall Fire Pit	48 x 12" H	1 (1,255 lbs.)	0.5 hr.	With steel insert
Barn Plank Wall Fire Pit	48 x 12" H	1 (1,525 lbs.)	0.5 hr.	With steel insert and swivel cooking grate
Options/Accessories	Dimensions	Weight	Details	
Fire Ring Cap (Cannot be double stacked)	10 W x 2.25" H	298 lbs.	In Indiana Limestone, Bluestone, or Buff	
Grand Cover	37.9 dia. x 2.88" H	27 lbs.	Heavy galvanized steel	
Grand Cover w/Slot	34.9 dia. x 1.88" H	27 lbs.	Heavy galvanized steel, slotted for swivel cooking grate	
Grand Swivel Cooking Grate	19.25 x 17.5 x 2" H	10 lbs.	300 sq. in. ADA approved swivel cooking grate, removable	
Grand Steel Ring Insert	33.5 x 33.5 x 8.5" H	34 lbs.	Solid 10-guage steel with 1" top lip, boxed	
E-Z Access Spark Screen	40 x 18" H	22 lbs.	Hinged spark screen	
LP Gas Conversion Kit (Grand Gas Fire Ring Only)			0-Ring conversion to LP	
AZ Weathered Oak Gas Log Set	16" H	36 lbs.	9 pc. 16" height of log stack	
Victorian Swivel Cooking Grate	19.25 x 17.5 x 2" H	10 lbs.	300 sq. in. AD	DA approved swivel cooking grate, removable
Victorian Steel Insert	33.5 x 33.5 x 8.5" H	34 lbs.	Solid '	10-guage steel with 1" top lip, boxed

## SEATWALL AND PILLAR KITS

#### a) 20" PILLAR KIT:

• 2.25" H chiseled cap

#### b) 20" PILLAR WITH GLASS KIT: (lights not included)

- Pittsburgh Corning Premiere 8" glass block
- 2.25" H chiseled cap

#### c) 24" PILLAR KIT:

• 2.25" H chiseled cap

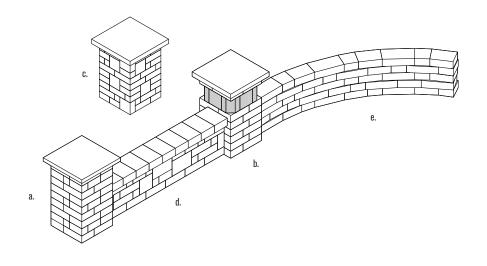
#### d) LAKELAND SEATWALL KIT:

- Creates a 6' straight wall
- Optional chiseled cap

#### e) RIVERLAND SEATWALL KIT:

- Creates an 8' radius wall
- Optional chiseled cap

**Colors:** Beechwood, Bluestone, Cascade, Santa Fe **Cap/top Colors:** Indiana Limestone, Bluestone



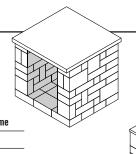
Kit	Dimensions	Pallets - Weight	Build Time
20" Pillar Kit (w/25 x 25 x 2.25" top)	20 x 20 x 38" H	1 (1,260 lbs).	0.5 hr.
20" Pillar w/ Glass (w/25 x 25 x 2.25" top)	20 x 20 x 38" H	1 (1,150 lbs.)	0.5 hr.
24" Pillar Kit (w/30 x 30 x 2.25" top)	24 x 24 x 39" H	1 (1,665 lbs.)	0.5 hr.
Lakeland Seatwall Kit	72 x 8 x 20" H	1 (1,075 lbs.)	0.5 hr.
Riverland Seatwall Kit	108 x 8 x 20" H	1 (1,400 lbs.)	0.5 hr.

## WOODBOX/STAND KITS

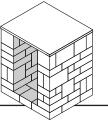
Woodbox/stands are ideal for table top grills and pizza ovens.

**Colors:** Beechwood, Bluestone, Cascade, Santa Fe **Cap/top Colors:** Indiana Limestone, Bluestone

Kit	Dimensions	Pallets/Weight	<b>Build Time</b>
a) Silver Creek Chiseled Edge Top	36 x 32 x 34" H	1 Pallet: (7,271 lbs.)	1 hr.
b) Granite Top (Kitchen Kit)	32 x 28 x 37" H	1 Pallet: (1,830 lbs.)	1 hr.







b) Granite Top

## WATERFALL KITS

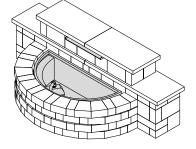
### GRAND WATERFALL KIT:

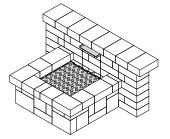
- 1,350 gph mag drive pump
- 48" half-round basin
- 23" stainless steel spillway
- Kits include all plumbing/connections
- Optional LED light kit; blue or white

#### COMPACT WATERFALL KIT:

- 850 gph mag drive pump
- 26" square basin
- 11" stainless steel spillway
- Optional LED light kit; blue or white

**Colors:** Beechwood, Bluestone, Cascade, Santa Fe **Cap/top Colors:** Indiana Limestone, Bluestone





Kit	Dimensions	Pallets/Weight	Build Time
Grand Water Feature	98" x 48" x 32" H	3 (3,475 lbs.)	4 hrs.
Compact Water Feature	64" x 40" x 28" H	1 (1,660 lbs.)	3 hrs.

## **GRAND ISLAND BAR SERIES** KITS

#### a) GRAND ISLAND BAR/GRILL WITH STORAGE KIT:

- Summerset Sizzler Pro 32" grill\*
- Stainless steel double doors vented

#### b) GRAND ISLAND BAR/GRILL WITH REFRIGERATOR OPENING KIT:

- Summerset Sizzler Pro 32" grill\*
- Stainless steel double doors vented
- 24" x 36" x 28" H opening

#### \*SUMMERSET SIZZLER PRO GRILLS:

- #443 and 304 stainless steel construction
- Push-to-turn knob ignition 3" Heat Indicator
- 14,000 BTU #304 cast stainless steel burners
- 15,000 BTU infrared back burner
- Natural gas or propane fuel
- Double-lined hood assures optimal airflow
- 8mm cooking grates won't warp or rust
- Easy-clean briquette system for even heat
- 30" double stainless doors
- LED exterior lights
- · Heat zone separators
- Twin Interior cooking lights



Deluxe Rotisserie: (optional)

• #304 stainless steel, heavy-duty motor and 25 lb. capacity \*Pro Sizzler features and rotisserie require 120 volt electrical

c) GRAND ISLAND BAR 8' KIT

d) GRILL SURROUND KIT: For standing grills, 60" opening

e) CORNER RETURN KIT\*\*\*: Makes L-shaped bar/grill

f) BAR SECTION 4' KIT\*\*: Left or right facing

Colors: Beechwood, Bluestone, Cascade, Santa Fe Cap/top Colors: Indiana Limestone, Bluestone



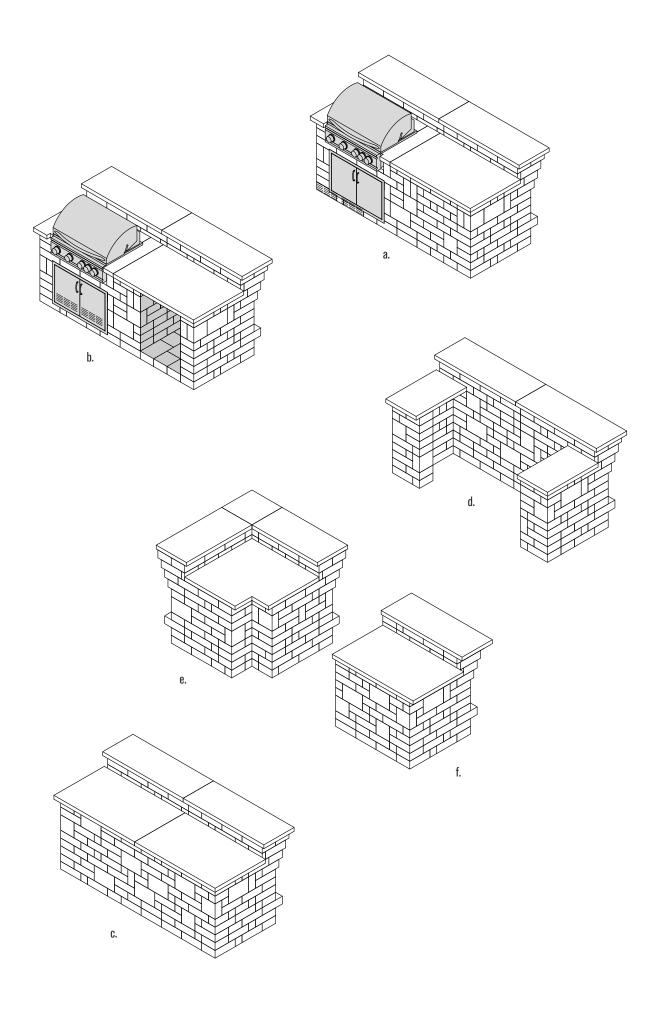
## GRAND ISLAND KITS ARE MODULAR AND CAN BE BUILT IN ANY CONFIGURATION IMAGINABLE.

Kit	Dimensions	Pallets/Weight	Build Time
Grand Island Bar	96 x 48 x 46" H	3 (7,271 lbs.)	6 hr.
Grand Island Bar w/Grill & Storage* (w/32" Pro Sizzler grill)	96 x 48 x 46" H	4 (7,341 lbs.)	7 hr.
Grand Island Bar w/Grill & Refrigerator Opening (w/32" Pro Sizzler grill)	96 x 48 x 46" H	4 (7,341 lbs.)	7 hr.
Grand Island Grill Surround (Fits 60" freestanding grill)	96 x 48 x 46" H	2 (4,915 lbs.)	4 hr.
Bar Section 4' Section**	48 x 48 x 46" H	1 (3,780 lbs.)	4 hr.
Grand Island Bar Corner Return***	48 x 48 x 46" H	2 (5,140 lbs.)	6 hr.

<sup>\*</sup>Please designate LP or NG grill at time of order. \*\* Must specify left side or right side when ordering. \*\*\* Corner return edges are not finished, cannot use alone.

## KITS CAN BE ORDERED WITH OR WITHOUT TOPS. KITS CANNOT BE RETURNED!





#### **STANDARD FEATURES:**

- Easy-to-read, step-by-step instructions
- Rockwood's Contemporary Wall block
- Concrete precut and reinforcements sized to fit
- VOC-compliant adhesive and construction gloves



#### CONTEMPORARY WOOD BURNING FIRE PIT:

- Four courses (Beechwood or Cascade) + Onyx band
- · Heavy-gauge, four-piece steel insert
- Optional, removable swivel cooking grate
- Optional Contemporary Wall Cap (in Cascade or Onyx)



- Summerset Sizzler Pro 32" stainless grill with cover
- Stainless steel, vented double doors and paver vent kit
- Three-piece, 3cm black pearl granite top
- . LP or nat. gas fuel



#### CONTEMPORARY GAS BURNING FIRE TABLE:

- Four corner/pillar block courses (Beechwood or Cascade) + Onyx band
- Contemporary Wall Cap (Onyx)
- Firegear's stainless steel drop-in pan and connections (100,000 max Btu)
- · Piloted thermocouple safety valve, manual spark ignitor, lava rock and vent kit
- LP or nat. gas fuel

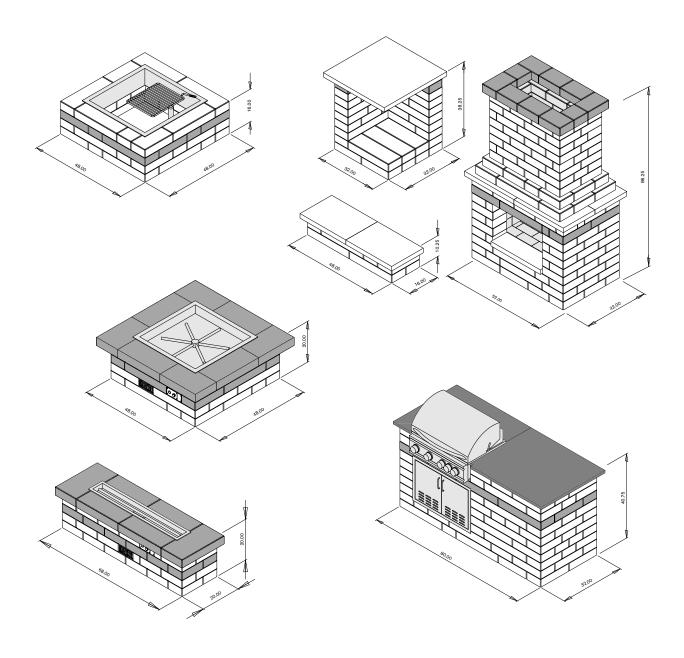


#### CONTEMPORARY GAS BURNING FIRE PIT:

- Four courses (Beechwood or Cascade) + Onyx band
- Contemporary Wall Cap (Onyx)
- Firegear's stainless steel drop-in pan and connections (150,000 max Btu)
- · Piloted thermocouple safety valve, manual spark ignitor, lava rock and vent kit
- LP or nat. gas fuel

- 2.5" H Silver Creek chisled mantels/tops
- Optional Woodbox kit





Kit	<b>Pallets</b>	Weight	Notes
Fire Pit	1	1,690 lbs.	4-piece steel insert
Fire Pit w/Grate	1	1,705 lbs.	Removable swivel cooking grate, 4-piece steel insert
Optional Fire Pit Cap	1	450 lbs.	Contemporary Cap block (Onyx)
Gas Fire Pit	1	2,115 lbs.	Stainless burner/insert, vent kit. Specify LP or NG fuel
Gas Fire Table	1	2,050 lbs.	Stainless burner/insert, vent kit. Specify LP or NG fuel
Island Grill	4	5,860 lbs.	32" Sizzler Pro drop-in grill, cover, Black Pearl granite top, stainless double doors
Fireplace	4/5	9,136 lbs.	Protective firebrick, Silver Creek chiseled mantel/tops
Woodbox	1	1,930 lbs.	Silver Creek chiseled top
Hearth	1	600 lbs.	Silver Creek chiseled top



## KITS CANNOT BE RETURNED!

## KITCHEN CABINET KITS

#### Features:

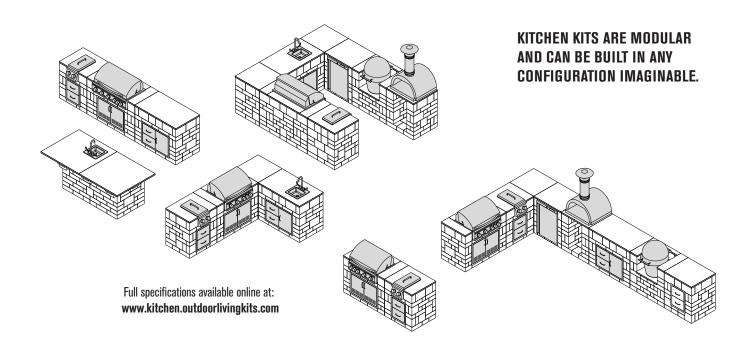
- Easy-to-read, step-by-step instructions
- Premium stainless steel grills and components
- Concrete precut and reinforcements sized to fit
- VOC-compliant adhesive and gloves
- High-grade, 3cm Solid Granite Tops in Black Pearle or Viscon White

Colors: Beechwood, Bluestone, Cascade, Santa Fe



#### **SEE PAGE 47 FOR KITCHEN DRAWINGS**

Kit	Dimensions	Pallets	Weight	<b>Build Time</b>
40" Sizzler Pro Grill Cabinet (5 burner)	56 x 28 x 37" H	2	2,890 lbs.	6 hrs.
Summerset Sizzler Pro 40" Grill, 30" vented double doors, grill cover, 12,000 max Btu				
32" Sizzler Pro Grill Cabinet (4 burner)	48 x 28 x 37" H	2	2,535 lbs.	5 hrs.
Summerset Sizzler Pro 32" Grill, 30" vented double doors, grill cover, 12,000 max Btu				
Side Burner Cabinet	32 x 28 x 37" H	2	1,905 lbs.	4 hrs.
#304 stainless steel construction. Push-to-turn knob ignition, easy-glide drawers, 30,000 Btu/hr	solid brass burners. 19.5" x 10.5" coo	king surface.		
Prep Center Cabinet	48 x 28 x 37" H	2	2,270 lbs.	5 hrs.
Double drawer/door combo.				
Prep Center Cabinet w/Sink	48 x 28 x 37" H	2	2,295 lbs.	6 hrs.
Double drawer/door combo, sink and fixture.				
Refrigerator Cabinet	32 x 28 x 37" H	1	1,035 lbs.	4 hrs.
Two Drawer Cabinet	32 x 28 x 37" H	2	1,985 lbs.	5 hrs.
Easy-glide stainless steel drawers. Fully enclosed stainless steel outside.				
Trash Cabinet	28 x 28 x 37" H	2	1,110 lbs.	3 hrs.
Easy-glide pullout drawer. Accommodates a 12-gallon trash can.				
Smoker Cabinet (smoker not available or included)	40 x 28 x 37" H	1	2,120 lbs.	4 hrs.
Woodbox/Stand Cabinet	32 x 28 x 37" H	1	1,830 lbs.	4 hrs.
Corner Cabinet	28 x 28 x 37" H	1	1,935 lbs.	4 hrs.
Island Cabinet	90 x 45.5 x 37" H	4	4,320 lbs.	8 hrs.
Double drawer/door combo. Base size 65 W x 32.50" D.				
Island Cabinet w/Sink	90 x 45.5 x 37" H	4	4,335 lbs.	9 hrs.
Double drawer/door combo, sink and fixture.				
Deluxe Rotisserie Kit (optional) #304 stainless steel, heavy-duty motor, 25 lb. capacity.				
Grill Cover (replacement)				







Elegant, functional and affordable, these quality components and cabinets are ready to assemble in any configuration you can imagine.

#### Affordable luxury

The Kitchen by Necessories is beautiful, functional and turns backyards into attractive and enjoyable outdoor living spaces. These cabinets come ready to assemble making them easier to install and more affordable than typical masonry structures.

#### Easy to build

The Kitchen is a series of individual cabinet kits that come complete with everything needed to build, including precut block and granite tops sized to fit, reinforcements, adhesive, and easy-to-read, step-by-step instructions.

Depending on the complexity, most kitchens can be built in a day or less.

#### **Expand at anytime**

Build your Kitchen all at once or add new features over time. Because of their modularity, expanding your outdoor cooking and entertaining space is easy to do at any time.

#### **Earthy colors**

The Kitchen features Rockwood Retaining Walls' multi-piece, tumbled Lakeland wall block. Its linear design and aged appearance fit well in landscapes of any style or decor.



#### **Convenient standard features**

- Easy-to-read, step-by-step instructions
- Rockwood's multi-piece tumbled Lakeland block
- Premium stainless steel grills and components
- High-grade 3cm granite tops
- Concrete precut and reinforcements sized to fit
- VOC compliant adhesive and gloves

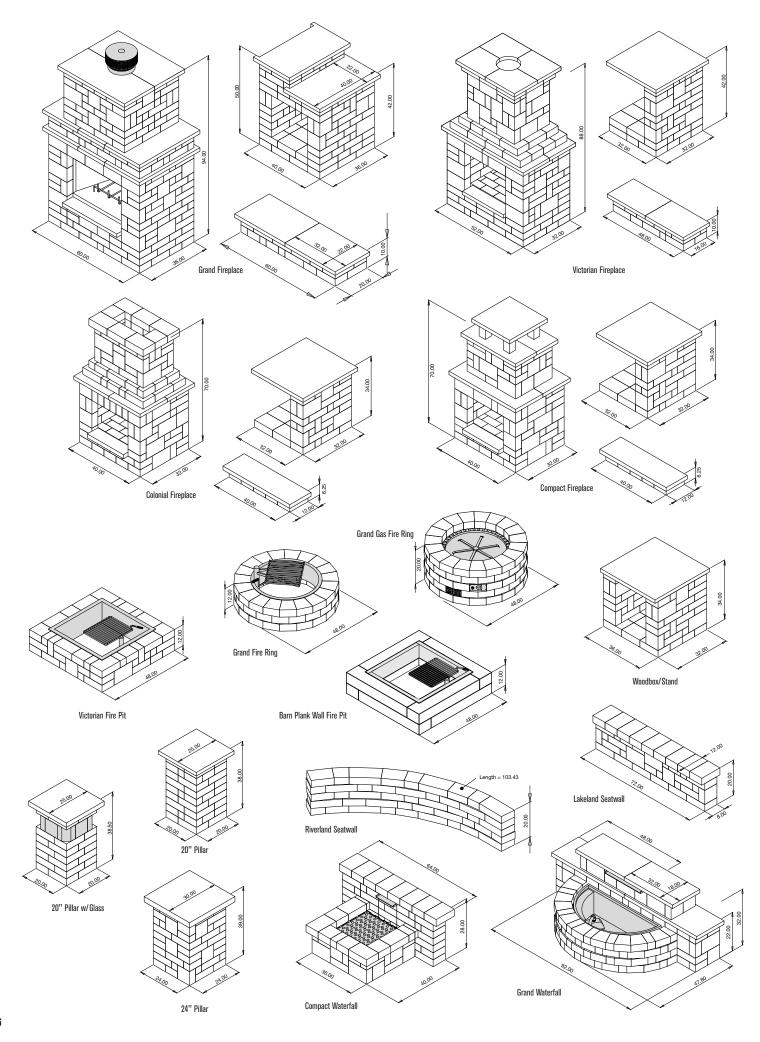
Kitchen Grill Kits feature Summerset Sizzler Pro Grills with features that every backyard chef will love.

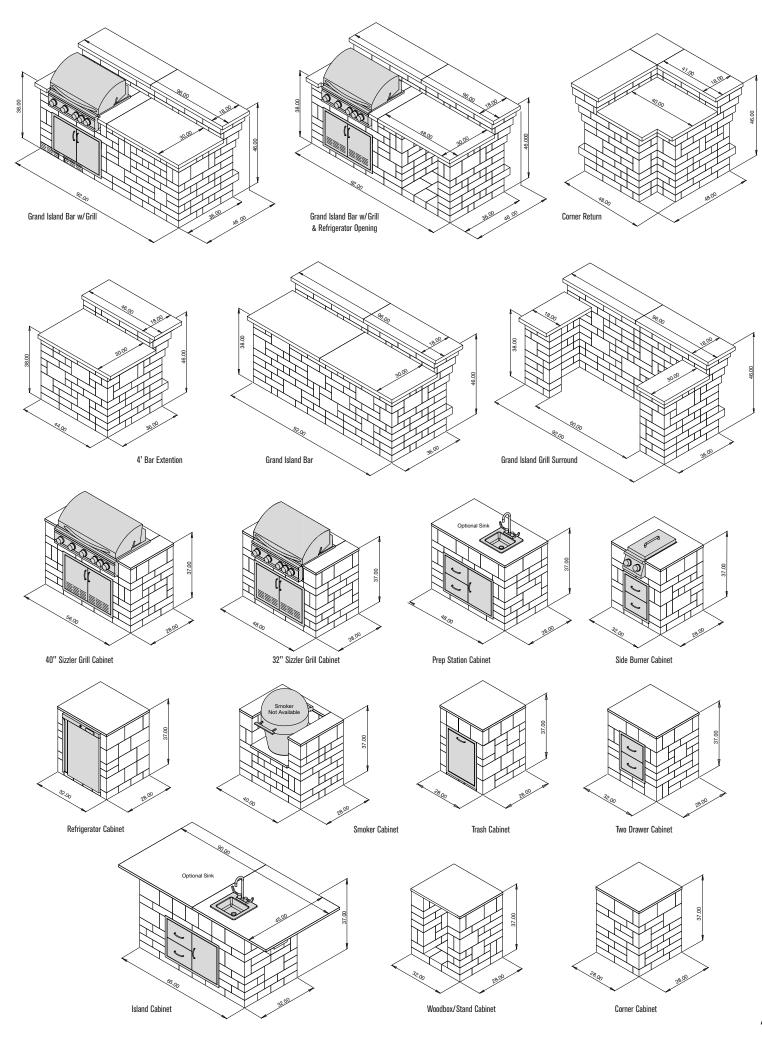
#### **Summerset Sizzler Pro Grills:**

- #443 and 304 stainless steel construction
- Push-to-turn knob ignition 3" Heat Indicator
- 14,000 BTU #304 cast stainless steel burners
- 15,000 BTU infrared back burner
- Natural gas or propane fuel
- Double-lined hood assures optimal airflow
- 8mm cooking grates won't warp or rust
- Easy-clean briquette system for even heat
- 30" double stainless doors
- LED exterior lights
- Heat zone separators
- Twin Interior cooking lights

#### **Deluxe Rotisserie:** (optional)

• #304 stainless steel, heavy-duty motor and 25 lb. capacity Pro Sizzler features and rotisserie require 120 volt electrical





## PAVER MATERIAL CALCULATOR

**EXCAVATION DEPTH GUIDE:** Gravel Base: Use minimum depths in a well-drained area or undisturbed soil. Use maximum depths in poorly drained area or disturbed soil. ½" less is required to compensate compacting of pavers. If soil is saturated more than 50% of the time, filter fabric and extra base should be used.

	Pedestrian Traffic	Light Vehicular Traffic
Pavers	2-3/8"	2-3/8"
Sand	1"	1"
Gravel Base (compacted)	4'' - 6''	8" - 12"
Total Excavation Depth	7'' – 9''	11'' - 15''

**BASE MATERIAL CALCULATOR:** 

**Granular Base:** Square Footage of Pavers (x) (depth of base  $\div$  12)  $\div$  27 = <u>Cubic Yards of Base Needed</u> **Bedding Sand (1" depth):** Square Footage of Pavers (x) 0.0031 = <u>Cubic Yards of Sand Needed</u>

## RETAINING WALL MATERIAL CALCULATOR

	Use the following methods to	estimate the amount of base	e material, drainage rock, ar	nd adhesive needed.
--	------------------------------	-----------------------------	-------------------------------	---------------------

BASE MATERIAL CALCULATOR: A typical trench is 2' wide X 14" deep to bury a full course of 8" block. Base material must be a minimum of 6" in height.

Wall Length in ft. Base Height in ft. (x) Base Width in ft. (÷) 27 = Cubic Yards\* \*Add 10% for inconsistencies in the trench and compaction.

DRAINAGE ROCK CALCULATOR: You need enough drainage rock to fill 1' behind the tail of the block and to fill any cores.

ADHESIVE CALCULATOR: Adhesive required depends on block type and construction. Use the guide below to estimate the amount of adhesive required.

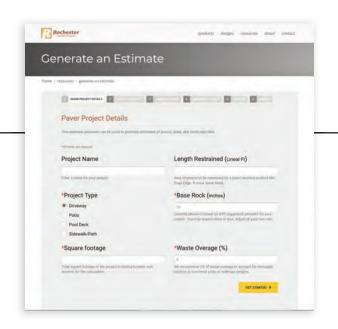
Approximate length of bead by width:

Tube Size	Bead Widths/Tube		
	1/8''	1/4"	3/8"
10.5 oz.	129 ft.	32 ft.	14 ft.
29 oz.	355 ft.	89 ft.	39 ft.

## **ONLINE CALCULATOR**

Quickly and easily calculate paver and materials requirements from your desktop or mobile device. Send yourself a PDF of the results for your project planning.

Go to: https://rochestercp.com/estimator/



## POLICIES, CREDIT TERMS AND CONDITIONS

#### **ORDERING POLICY:**

Purchase orders must be faxed or entered on-line: Dispatch Fax Numbers:

- Rochester: (507) 424-4697 or (507) 288-1487 - Beaver Dam: (920) 386-4612 or (920) 386-9054

- Jordan: (952) 492-3668

#### **DISPATCH/YARD HOURS:**

- April 1 - Oct. 31: 7:30 a.m. - 5:00 p.m. - Nov. 1 - Mar. 14: 8:00 a.m. - 3:30 p.m.

#### **ORDER ON-LINE:**

- http://order.rochestercp.com/
- Upon receipt of an order, buyer will receive an Order Acknowledgment with order details and costs. Unless changes are communicated to dispatch, orders will be processed and invoiced as shown on the Order Acknowledgment.
- The acceptance of an order by RCP shall constitute a binding contract of purchase and sale in accordance with the terms and conditions stated in this agreement.
- All sales made assume buyer has seen and approved actual sample(s). Exact color match cannot be guaranteed
- The use of any material by, or on behalf of the buyer, shall constitute acceptance of the material by the buyer.

#### **CREDIT CARD POLICY:**

- Credit card payments are not allowed for payments on accounts.
- All orders paying by credit card will be charged an additional 3.95% service fee whether card is presented or not.

#### **ACCOUNTS POLICY:**

- All credits will be applied to accounts towards balance onhand or future purchases. No credit checks will be given.
- C.O.D orders must be paid with cash, credit card, certified check, or prior-approved check.
- All accounts are payable IN FULL within 30 days from the date of invoice. After 30 days, 1% interest will be charged per month (12% annually), calculated monthly on the balance at the end of the period. If any amount is past due on the account, the entire account is in default and (at the option of the seller), becomes due and payable immediately.

#### **PALLET RETURN POLICY:**

Receipts will be given for pallets returned to any RCP yard.
 After careful inspection, customer accounts will be credited for returned pallets that are in good/re-usable condition.

 RCP reserves the right to deduct pallet costs based on pallet condition and does not guarantee any credit amount.
 Returned Pallet Credits will be applied to accounts for future purchases.

#### **PARTIAL PALLET POLICY:**

 A \$25 per pallet fee will be assessed for all partial pallet orders (any quantity other than original full pallet packaging).

#### **MATERIAL RETURN POLICY:**

- Materials ordered in excess of the Buyer's requirements, or in error, or otherwise, may not be returned without the written consent of the Seller.
- Returns after 30 days from delivery date are subject to a 25% restocking fee.
- Materials older than 60 days from delivery date cannot be returned.
- · Materials being returned must have original pallet tag(s).
- Only full pallets of material will be accepted for return, no broken/partial pallets.
- · Necessories kits or components cannot be returned.
- All returns will be credited to the account.

#### **DEFECTIVE MATERIAL POLICY:**

- Claims for defective material must be made within 30 days
  of delivery. Defective material will be replaced at no charge
  or credited to accounts. Free replacement will be the extent
  of the Sellers' warranty. Any such defective material claim
  does not constitute justification for short pay or delayed
  payment. All other claims must be submitted within 30 days
  of purchase.
- Unsuitable or defective materials must be available for inspection by the Seller. If the Seller is unable to inspect defective material, buyer must submit photographs that clearly show material quality issues or damages. Buyer is required to submit pallet tags to verify the production lot/manufacturing date.
- Seller has final determination for the credit amount or the material quantity to be replaced.

#### **SPECIAL RUN POLICY:**

- \$550 set-up fee for standard colors
- Projects over 2,000 sq. ft. per mold set up, fee will be waved.
- Projects fewer than 500 sq. ft. will not be accepted.
- Special runs for colors not currently produce by RCP and affiliates will be quoted on a per job basis. Contact your RCP sales rep for a quote.
- Customer will receive project quote from sales with estimated completion date. Customer must use this quote sheet at time of ordering.
- 5-10% overage will be run on each project and is the responsibly of the customer to take all product produced.
- All special run orders must be shipped within ten business days of manufacture (after ten business days, additional fees will be assessed). Special run orders cannot be cancelled or returned. Customers who refuse delivery of any part of a special run will be invoiced for entire order.

#### **CREDIT TERMS AND CONDITIONS**

- Except as otherwise provided by written agreement subsequently executed by both Buyer and Seller, these Terms and Conditions, and the terms in Seller's invoices shall supersede the terms and conditions of Buyer's order (including, without limitation, any statement that Buyer's terms or conditions are to take precedence over any contrary provisions), and no prior or subsequent understanding, oral representation, agreement, term, condition, or trade custom at variance with or supplemental to these Terms and Conditions shall be binding on the Seller.
- Any extension of credit is issued pursuant to the information and financial representations made herein by said credit applicant and/or said guarantors.
- · A faxed credit application will be deemed as original.
- Except as otherwise provided by written agreement subsequently executed by both Buyer and Seller, all amounts are due IN FULL net 30 days from date of invoice. Any such amounts not paid when due shall become delinquent and shall bear a late fee at the rate of one percent (1%) per month, or an ANNUAL PERCENTAGE RATE OF 12%.
- Rochester Concrete Products, LLC may decline further credit purchases if any portion of the account is past due.
- Returned checks are subject to a \$30.00 processing fee (or the maximum allowed by law in the state of acceptance).
- The privilege of making credit purchases will be terminated if there is any change in the applicant's ownership, management, or form of business organization unless Rochester Concrete Products, LLC is notified and agrees to such a change.
- Any amounts paid under this agreement by the Buyer to Rochester Concrete Products, LLC may be applied by Rochester Concrete Products, LLC to outstanding principal and interest as Rochester Concrete Products, LLC deems appropriate.
- Customer is responsible for all collection costs and legal fees if payment is not received pursuant to these Terms and Conditions

## GENERAL TERMS AND CONDITIONS OF SALE

These General Terms and Conditions of Sale (these "Terms and Conditions") will apply to the sale of goods and any (if any) applicable services (collectively, with any such services, being the "Goods") pursuant to any contract (a "Contract") to which these Terms and Conditions are made applicable. As used in these Terms and Conditions, "we," "us," "our" and similar terms refer to Rochester Concrete Products, LLC, and "Customer" means the party purchasing the Goods from us.

Alteration. No provision in these Terms and Conditions may be varied or waived except by a writing signed by us specifically referring to these Terms and Conditions and describing such variance or waiver. Our acceptance or acknowledgment of Customer's purchase order or any other document pertaining to the Goods, even if in writing and signed by us, will not be deemed an acceptance of any provision of Customer's purchase order or any other document that conflicts with or adds to these Terms and Conditions, absent a separate agreement in writing signed by us expressly acknowledging and agreeing to such provisions. Without limiting the generality of the foregoing, we object to any different or additional terms or conditions contained in any request for quotation, purchase order or other document of Customer, and no such terms will be effective or binding upon us unless we agree to such terms in a writing signed by one of our officers. In no event will our delivery of any Goods be an assent to any such terms proposed by Customer. Unless otherwise expressly stated in any applicable quotation or comparable document signed by us, we may revoke any quotation or other offer at any time prior to acceptance, and no such quotation or other offer will be valid for more than 30 days. After acceptance of an order, Customer may not cancel or terminate any Contract without our consent, except as provided herein or by applicable law.

Payment; Delivery. All prices are quoted and all payments will be made in U.S. Dollars. Customer will pay our invoices IN FULL on the terms stated in the applicable invoice, without set-off or counterclaim. Past due invoices will bear a late fee of 1.0% per month or, if less, the highest rate permitted by applicable law. Any stated shipment or delivery date is the date on which we in good faith believe the Goods will be shipped, but failure to ship on that date will not be a breach of the Contract, whether such Goods are in fact shipped before or after that date. All Goods are shipped Ex Works (Incoterms 2010) at our facilities, and costs of transportation and risk of loss during shipment will be borne by Customer. We may deliver any Goods hereunder in installments, in which case each installment will be treated as a separate sale hereunder and may be separately invoiced. Customer will pay all duties and sales, value-added, excise, use or other taxes arising in connection with any transaction (other than taxes based solely on our taxable income). Unless otherwise specified, Goods will be shipped in packaging we reasonably select.

**Duty to Inspect.** Customer will inspect all Goods promptly upon delivery and notify us promptly upon becoming aware of any non-conformity to the Contract. Except as stated regarding any applicable written warranty, we will have no liability regarding any such non-conformity unless such notice is given to us no later than (i) for a defect that could be determined by inspection upon delivery, the 30th day after delivery of such Goods, or (ii) for any other defect, the 30th day after such defect should reasonably have been discovered by Customer,

but in each event not later than the 60th day after delivery of the Goods to Customer. Shipments less than 5% over or under the quantity specified in the Contract will be deemed in conformance with the Contract. Goods will not be deemed non-conforming solely by reason of minor modifications or changes in materials from those specified in the Contract, so long as such modifications and changes do not materially and adversely affect the performance of the Goods. If the Goods do not conform to the Contract, our obligation will be limited to, at our election, supplying the missing Goods, replacing the relevant Goods, or refunding the purchase price paid for such Goods (but in all cases as otherwise may be limited in any other Paragraph of these Terms and Conditions or the Contract).

Security Interest. We reserve, and Customer hereby grants to us, a security interest in all Goods. That security interest secures all present and future obligations of Customer to us, including but not limited to the obligation to pay the price of the Goods. We may make any such filings as reasonably necessary to perfect such security interest (and Customer will cooperate promptly in all reasonable respects in connection therewith).

**Our Warranty.** Customer will ensure that any written warranty that we provide with the Goods is properly given to the end user of the Goods (whether by providing such warranty directly or causing Customer's contractors to do so).

Limited Warranty. We make no warranty of any nature whatsoever with respect to the Goods, other than any written, limited warranty that we may provide at the time we provide the Goods. If Customer discovers any breach of or similar creation of obligation under the warranty described above, Customer must notify us in writing thereof within 30 days after such discovery. Within a reasonable time following such notification, we will determine whether such warranty in fact applies and will, at our option, either (i) repair or replace the applicable Goods, (ii) remit to Customer the purchase price paid for such Goods, or (iii) take any other action consistent with the terms of such warranty. The foregoing warranties are exclusive, we make no other warranty, express or implied. including but not limited to any implied warranty of merchantability, non-infringement or fitness for a particular purpose. the remedies set forth in this paragraph are the exclusive remedy for any breach of or similar creation of obligation under warranty. The remedies set forth in this Paragraph will not be deemed to have failed of their essential purpose so long as we are willing and able to provide one of the applicable remedies set forth herein.

Limitations. Without limiting any other limitation of liability, in no event will we be liable for any incidental, indirect or consequential damages of any kind, whether for breach of any warranty, breach or repudiation of any other term or condition, negligence, strict liability, or otherwise. In no event will our aggregate liability to, through or on behalf of customer in any way related to this or any related transaction exceed the total amount paid to us under the applicable contract.

Force Majeure. We will not be liable for any failure to manufacture, deliver or provide, or for any delay in the manufacture, delivery or provision of, any Goods if such failure or delay is caused by act of God, fire, strike, blackout, labor difficulty, riot, inability to obtain raw materials, supplies or other goods or services, equipment, labor or transportation, governmental restrictions, public health nuisance, or similar cause over which we are unable to exercise adequate control. We may cancel any Contract by notice to Customer if we determine in good faith that any such cause makes performance of the Contract impossible or commercially impracticable for us.

Confidential Information. "Confidential Information" means information that you obtain from or regarding us regarding our products, business practices, customers, assets or other matters, excluding any information that is publicly available when provided or thereafter becomes publicly available, other than by reason of your breach hereof. You will (i) not use any Confidential Information other than for the performance of any Contract, (ii) not disclose Confidential Information, except to your employees and contractors requiring such information for the performance of any Contract, (iii) use your best efforts to prevent your employees, your contractors, and your contractors' employees from using or disclosing Confidential Information to any party, except as permitted by this Paragraph, and (iv) return all Confidential Information to us upon our request following completion or termination of any Contract. This Paragraph (and all related rights and remedies) will survive performance or termination of any Contract.

Miscellaneous. All rights and obligations under these Terms and Conditions and any Contract will be governed by the laws of the State of Minnesota (without regard to principles of conflicts of law). The headings herein are for convenience of reference only and will not affect any meaning or interpretation. The United Nations Convention on Contracts for the International Sale of Goods will not apply.

Customer hereby irrevocably submits to the exclusive jurisdiction of any court sitting in Hennepin county, Minnesota, in any proceeding arising out of or relating to the interactions between us and customer and to the respective court to which an appeal of the decisions of any such court may be taken, and customer agrees not to commence, or cooperate in or encourage the commencement of, any such proceeding, except in such a court. Customer hereby irrevocably waives, to the fullest extent it may do so, the defense of an inconvenient forum to the maintenance therein of such a proceeding. customer hereby agrees that a final judgment in any such proceeding will be conclusive and may be enforced in any jurisdiction by suit on the judgment or by any other manner provided by applicable law. Customer hereby expressly waives any right it may have to a jury trial in any such proceeding. no claim or action, regardless of form, arising out of the interactions between us and customer may be brought by or on behalf of customer more than one year after the cause of action has accrued (subject to any further applicable limitation). If any such legal action is brought, the prevailing party will be awarded reasonable attorneys' fees in addition to any other relief that may be granted.

version 3/20/13

Our products are designed to withstand the everyday use and abuse that you, time and Mother Nature can throw at them. Our limited lifetime warranty assures homeowners that what's meant to last, will last... and if it doesn't, we'll stand behind it.

IMPORTANT NOTICE: Read this entire RCP Limited Lifetime Warranty and Limitation of Liability ("Limited Warranty"). It is important that the warranted products be properly installed and maintained in order for them to function successfully throughout the duration of this Limited Warranty. Depending on the product's application, installation guides can be found at www.rochestercp.com. It is also important for your installer to carefully review the technical information, including specifications, for the chosen use of your RCP products as it may be the responsibility of the installer or design engineer to provide independent soil testing, quality assurance inspection, testing, and design services necessary to ensure a safe and functional application.

This Limited Warranty applies only to RCP products that are purchased and used as part of Rockwood Retaining Wall Systems installed in owner-occupied single-family homes within the United States, subject to the stated conditions and limitations. This Limited Warranty does not extend to any current or future products distributed, but not manufactured, by RCP. This Limited Warranty applies only to RCP's products and not to the system into which they may be placed. Nor does this Limited Warranty cover RCP products used in governmental, commercial, or multi-residential applications.

# LIMITED LIFETIME WARRANTY FOR RCP PRODUCTS INSTALLED IN OWNER-OCCUPIED SINGLE-FAMILY HOMES AS A PART OF A ROCKWOOD WALL OR HARDSCAPE SYSTEM.

RCP warrants that its products will be free from defects for as long as you own your home. If RCP is given prompt notice of a defect, it shall, at its sole option: (1) repair or replace the defective product(s), or (2) refund the original purchase price of the defective product(s). This Limited Lifetime Warranty is provided only to the owner(s) of the home at the time of purchase and may not be assigned or transferred. In the event the owner(s) sells the home, this warranty automatically converts to a two-year limited warranty affording the same scope of protection and governed by the same conditions, disclaimers and limitations of this Limited Lifetime Warranty. If RCP elects to repair the defect, it shall be responsible for the labor to accomplish the repair. If RCP elects to replace the defective product(s), its obligation is to deliver suitable replacement product to owner's property.

#### LIMITATION OF LIABILITY

This Limited Warranty sets forth the maximum liability for our products. IN NO EVENT (INCLUDING WHERE THIS LIMITED WARRANTY IS DEEMED NOT TO APPLY TO THE SALE OR PRODUCT IN QUESTION) SHALL RCP, GLS INDUSTRIES, INC., OR ROCKWOOD RETAINING WALLS, INC. BE LIABLE FOR ANY INCIDENTAL, CONSEQUENTIAL OR SPECIAL DAMAGES RESULTING FROM THE SALE, INSTALLATION OR USE OF ANY RCP PRODUCTS. Some states do not allow the exclusion or limitation of incidental or consequential damages for consumers, so the above limitation or exclusion may not apply to you.

#### LIMITATION OF WARRANTY

RCP MAKES NO OTHER WARRANTIES, EXPRESS OR IMPLIED, INCLUDING ANY IMPLIED WARRANTIES FOR MERCHANTABILITY, FITNESS FOR A PARTICULAR PURPOSE OR OTHERWISE.

## DISCLAIMER - WHAT THIS LIMITED WARRANTY DOES NOT COVER

RCP is not responsible for or makes no warranty as to:

- 1. Product failure, loss or damage due to:
  - Normal wear and tear;
  - Damage due to improper handling and repeated or extended contact with chemicals, such as de-icers;
  - · Products improperly installed or maintained;
  - · Acts of God:
  - Structural settlement, movement or vibration;
  - Products that have not been paid for in full.
- 2. Minor imperfections
  - Minor imperfections that do not affect the product's structural integrity;
  - Variations in product texture or color;
  - Efflorescence;
  - Minor imperfections in shape, appearance, or dimensions covered by ASTM C1372.

# CONDITIONS OF WARRANTY - WHAT YOU MUST DO TO RECOVER UNDER THIS LIMITED WARRANTY

#### PROMPT NOTICE OF DEFECT:

Within the warranty period, you must promptly, and in no case more than one (1) year after any defect or other basis of a claim covered by this Limited Warranty is discovered or should have been discovered, notify RCP of the defect. Any claims otherwise covered by this Limited Warranty, but for which RCP did not receive notice of the defect within one (1) year from the time the problem first became known, shall be harred.



#### LIMITED WARRANTY CLAIM PROCEDURE

Claims under this Limited Warranty may be made in writing to RCP at 7200 Broadway Ave. N, Rochester, MN 55906.

Claims should include the following information:

- Claimant's name, address and phone number, and the installation address (if different);
- 2. A description of the product, purchase price, date and location of purchase, and copies of invoices, if available;
- 3. A description of the defect(s) (photos are required); and
- A brief summary of attempts made to address the concerns.

#### NO STATEMENT OF USEFUL LIFE

This Limited Warranty is not a statement of the useful life of any RCP products.

dms.us.51883281.01



Rochester Concrete Products is third-generation, family-owned business with mortarless concrete manufacturing experience dating back to 1914.

© 2024 Rochester Concrete Products. All Rights Reserved. All trademarks and registered trademarks are the property of their respective owners. Rockwood Retaining Walls products are made worldwide under license from Rockwood Retaining Walls, Inc. US and international patents issued and pending. 324

Printed in the USA.

www.rochestercp.com



